Ministry of Interior – General Directorate of Fire and Rescue Service of the Czech Republic

Statistical Yearbook 2014 Czech Republic



Fire Protection Integrated Rescue System Fire & Rescue Service of the Czech Republic

Prague 2015

Table of Contents

3

FIRE UNITS ACTIVITIES

EMERGENCY CALLS	18
FIRES	19
Basic indicators	

Death and injuries in fires. 19 Fires by cause and activities ignitind fire 20 Share fires with loss CZK 1 million and higher 20 Nuber of fires and losses by place of origin 21 Forest fires 22 Fires caused by smoking 22 Fires of appliances 22 Major fire cases with loss of CZK 10 million and higher 24	2 2 1 3 3 3
PREVENTION 2	5
Survey of fire prevention of FRS CR 25 Fires closed by court. 25 Preventive and educational activities 26	5

HUMANITARIAN ASSISTANCE	28
ECONOMIC INDICATORS	30
TYPES OF INCIDENTS WITH FIRE UNITS INTERVENTIONS	31

Notes:

Dash (-)	event didn't occur or wasn't monitored	VFU	Voluntary Fire Units
Cross (x)	entry was omitted for logical reason	IRS	Integrated Rescue System
Index %	compares the data of 2014 to the state in 2013	EMS	Emergency Medical Service
	(unless stated otherwise)	SONS	State Office for Nuclear Safety
D	deaths	GDP	Gross domestic product
Ι	injuries	MoD	Ministry of Defence of the Czech Republic
FRS CR	Fire and Rescue Service of the Czech Republic	CZK	Czech koruna

Unless otherwise noted, data in tables and graphs for ${\bf 2014}$

Note: Statistical data from the screening and tactical exercises are not included in tables, graphs and maps in this publication - information about them are listed on p. 27

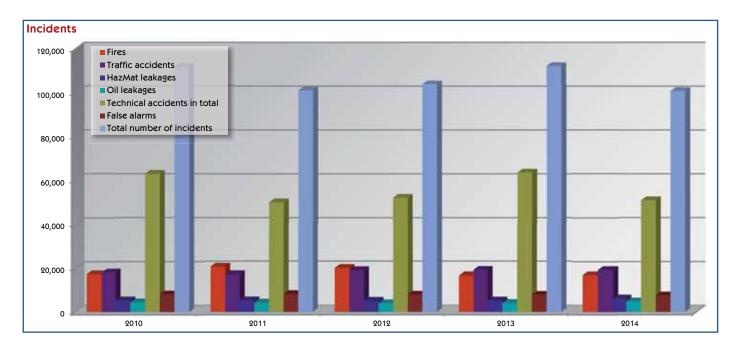
Fire units' activities

Number of particular types of incidents with fire units' intervention

		~ • • • •	~				
Incident type	2010	2011	2012	2013	2014	% in total	Index %
Fires	17,296	20,511	19,908	16,563	16,851	16.7	102
Traffic accidents	18,053	17,061	18,910	19,023	19,219	19.1	101
HazMat leakages	5,300	5,285	5,106	5,253	6,161	6.1	117
from these oil products	4,407	4,251	3,990	4,107	4,793	4.8	117
Technical accidents in total	62,961	50,035	52,084	63,596	50,965	50.6	80
from these technical accidents	19	17	13	4	9	0.0	225
technical assistances	58,948	45,736	46,648	57,103	44,967	44.6	79
technological assistances	744	652	780	860	617	0.6	72
other assistances	3,250	3,630	4,643	5,629	5,372	5.3	95
Radiation incidents	0	1	1	1	1	0.0	100
Other emergencies	2	6	67	8	52	0.1	650
False alarms	8,037	8,202	7,909	7,837	7,527	7.4	96
Total	111,649	101,101	103,985	112,281	100,776	100.0	90

Note: The total also includes 18 incidents (including 7 fires), that took place in abroad, with an intervention of Czech Republic fire units.

Radiation incident has occurred on April 1, 2014 in the premises of the company TOMA Otrokovice, Zlín district. Incident occurred during the industrial X-raying of metal structures welds. SONS investigated event in its competence.

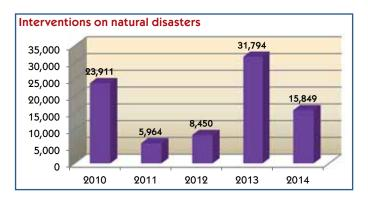


In 2014, 16,498 persons were rescued and 33,998 people were evacuated by fire units during the interventions.

Interventions on natural disasters

Incident type	2010	2011	2012	2013	2014
Fires	8	37	125	102	137
Traffic accidents	404	82	397	641	406
HazMat leakages	23	1	5	44	9
Technical accidents and other	23,476	5,844	7,923	31,007	15,297
TOTAL	23,911	5,964	8,450	31,794	15,849

Since 2010 there is the change in recording natural disasters. Emergencies caused by adversely acting natural forces and phenomena (including weather) that threaten life, health, property or the environment and where fire units carry out rescue and liquidation work, are recorded by principal activity during the intervention and are provided with a specific flag, which allows track the cause of the emergency.

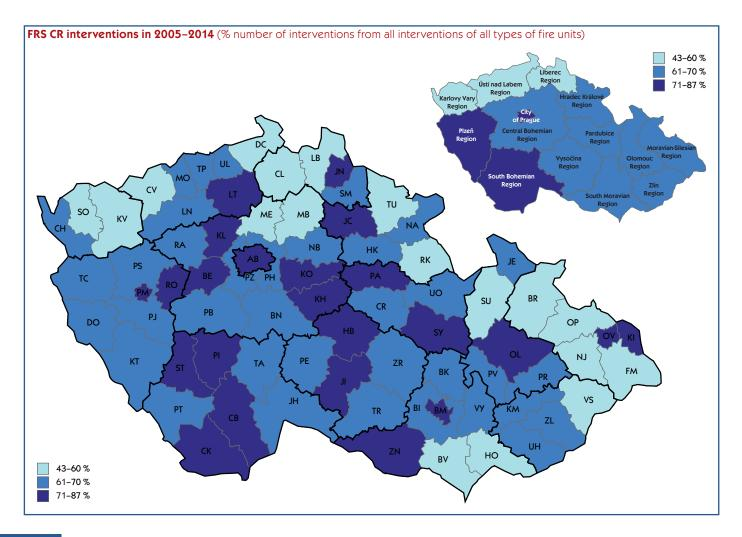


Number of interventions (including multiple interventions) in particular types of incidents by type of fire unit

		l l	Municipal VFU			
Incident type	2013	2014	Index %	2013	2014	Index %
Fires	18,023	18,551	103	12,659	13,735	108
Traffic accidents	20,476	21,306	104	3,764	3,849	102
HazMat leakages	4,903	5,779	118	888	1,272	143
from these oil products	3,555	4,203	118	731	1,031	141
Technical accidents in total	47,535	42,668	90	32,425	16,957	52
from these technical accidents	9	468	5,200	2	117	5,850
technical assistances	42,925	37,314	87	30,810	15,438	50
technological assistances	523	415	79	193	155	80
other assistances	4,078	4,471	110	1,420	1,247	88
Radiation incidents	2	2	100	0	0	0
Other emergencies	19	108	568	0	10	х
False alarms	5,606	6,027	108	1,668	1,982	119
Total	96,564	94,441	98	51,404	37,805	74

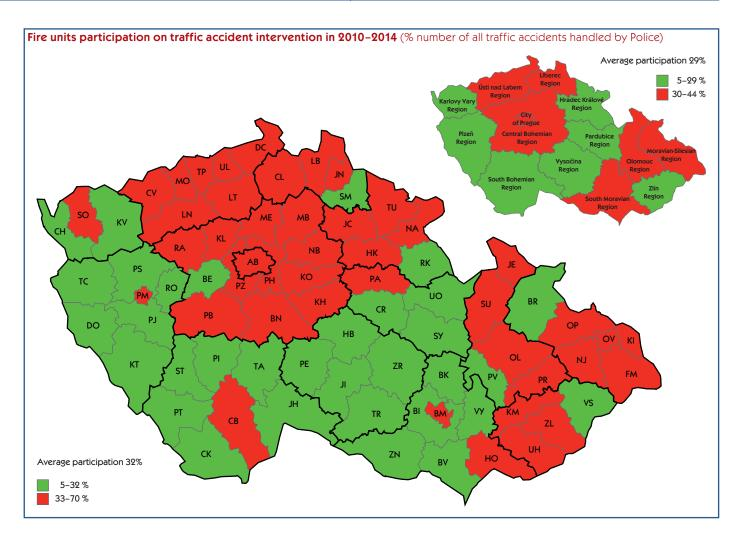
Basic information on fire units

Basic information	Fires							
Basic Information	2010	2011	2012	2013	2014	Index %		
Number of interventions	31,994	37,977	39,505	31,799	33,514	105		
from those in other regions	41	18	26	12	19	158		
Number of incidents with multiple interventions	х	х	х	х	х	х		
Total number of multiple interventions	x	х	х	х	x	х		
Number of accidents in 3rd or special stage of alert	11	22	21	15	17	113		
Number of intervening firefighters	177,325	209,921	218,661	175,073	183,330	105		
Average number of firefighters per intervention	5.54	5.53	5.53	5.51	5.47	99		
Average distance to incident in kilometres	7.24	7.33	8.07	7.32	7.46	102		
Average intervention time in minutes	106	93	131	103	124	120		
Number of incidents with use of protective equipment	3,418	3,494	3,706	3,414	3,603	106		
Number of incidents with heat protective clothing	8	10	9	12	1	8		
with chemical clothing	0	14	9	2	2	100		
with air-type breathing apparatus	5,008	5,136	5,681	5,098	6,264	123		
with oxygen-type breathing apparatus	3	5	2	3	6	200		

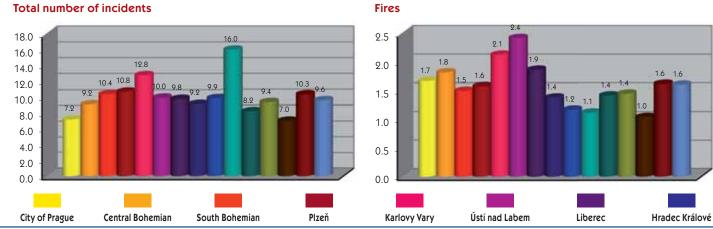


	Interprises FR	RS	Enterprises VFU		0	other fire units			Total		
2013	2014	Index %	2013	2014	Index %	2013	2014	Index %	2013	2014	Index %
1,039	1,155	111	67	61	91	11	12	109	31,799	33,514	105
1,053	1,176	112	13	20	154	3	1	33	25,309	26,352	104
554	533	96	20	34	171	14	14	100	6,379	7,632	120
434	417	96	18	30	167	4	1	25	4,742	5,682	120
3,999	2,756	69	338	312	92	161	42	26	84,458	62,735	74
0	1	х	0	0	0	0	0	0	11	586	5,327
2,970	2,149	72	161	163	101	155	34	22	77,021	55,098	72
204	112	55	100	72	72	0	0	0	1,020	754	74
825	494	60	77	77	100	6	8	133	6,406	6,297	98
0	0	0	0	0	0	0	0	0	2	2	100
0	0	0	0	0	0	0	0	0	19	118	621
2,440	1,999	82	796	709	89	0	1	х	10,510	10,818	103
9,085	7,619	84	1,234	1,136	92	189	70	37	158,476	141,071	89

Technical interventions								False	alarms		
2010	2011	2012	2013	2014	Index %	2010	2011	2012	2013	2014	Index %
111,691	84,348	90,246	116,167	96,839	83	10,473	10,594	10,825	10,510	10,718	102
143	99	416	241	198	82	8	9	12	10	16	160
915	251	318	1,043	535	51	32	34	46	44	39	97
7,020	1,157	1,875	6,989	2,624	38	399	351	627	506	460	91
7	2	0	50	6	12	0	0	0	0	0	0
542,302	354,403	380,567	460,324	413,986	90	48,353	50,957	50,315	49,778	52,769	106
4.21	4.27	4.28	4.22	4.39	104	4.80	4.97	4.93	4.98	5.14	103
7.41	7.54	7.88	7.54	7.53	100	4.66	4.77	4.71	4.78	4.95	104
122	91	148	133	62	47	21	26	29	13	14	108
465	394	460	503	489	97	74	75	44	64	41	64
9	7	6	7	3	43	0	1	1	0	1	x
55	54	45	128	60	47	0	0	0	1	0	0
447	370	448	507	543	107	73	75	43	64	39	61
1	3	5	2	2	100	0	0	0	0	0	0



Number of incidents in regions (number per 1,000 inhabitants) Total number of incidents

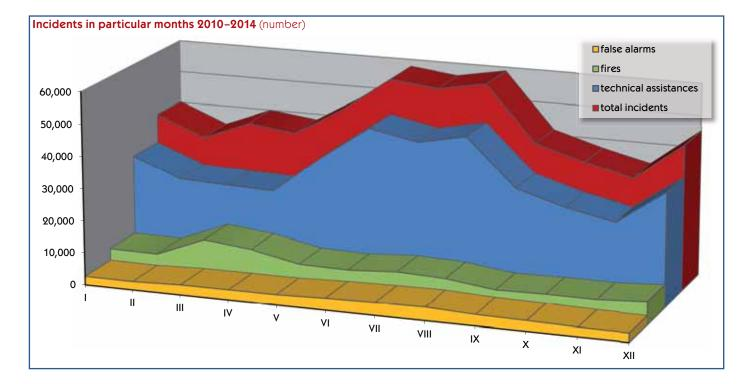


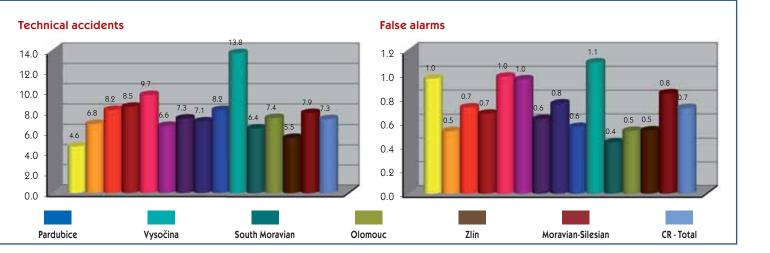
Cummulative information on incidents in regions

Incident type	City of Prague	Central Bohemian	South Bohemian	Plzeň	Karlovy Vary	Ústí nad Labem
Fires	2,073	2,366	955	904	639	1,996
Traffic accidents	912	3,090	1,295	1,308	630	1,174
HazMat leakages	744	784	302	375	310	649
from these oil products	588	650	275	294	257	558
Technical accidents in total	4,008	4,993	3,619	3,196	1,960	3,639
from these technical accidents	0	0	0	0	0	0
technical assistances	3,916	4,205	3,195	2,744	1,606	3,098
technological assistances	6	52	26	19	215	91
other assistances	86	736	398	433	139	450
Radiation incidents	0	0	0	0	0	0
Other emergencies	32	1	1	0	2	1
False alarms	1,197	683	461	385	294	789
Total	8,966	11,917	6,633	6,168	3,835	8,248
Index %	88	76	81	85	101	91

Number of firefighters killed and injured during interventions

Catagony	20	10	20)11	20	12	20	13	20	14	Inde	2x %
Category	U	Z	U	Z	U	Z	U	Z	U	Z	U	Z
Professional	0	287	0	303	0	332	0	316	0	307	0	97
Voluntary	0	171	0	102	1	122	0	119	0	121	0	102
Total	0	458	0	405	1	454	0	435	0	428	0	98





Liberec	Hradec Králové	Pardubice	Vysočina	South Moravian	Olomouc	Zlín	Moravian- Silesian	CR
817	763	604	572	1,654	919	612	1,977	16,851
1,112	1,363	1,273	1,264	1,790	1,179	827	2,002	19,219
474	301	246	335	553	311	202	575	6,161
403	242	197	274	341	226	120	368	4,793
1,633	2,229	2,702	5,436	5,132	3,204	2,173	7,041	50,965
0	1	0	1	7	0	0	0	9
1,455	1,993	2,148	4,920	4,648	3,014	1,797	6,228	44,967
1	7	25	99	28	7	24	17	617
177	228	529	416	449	183	352	796	5,372
0	0	0	0	0	0	1	0	1
1	3	2	0	4	1	1	3	52
275	416	289	561	503	336	312	1,026	7,527
4,312	5,075	5,116	8,168	9,636	5,950	4,128	12,624	100,776
96	97	92	96	111	114	105	77	90

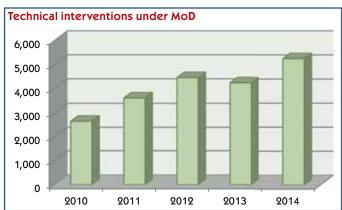
Incidents with intervention of military fire units

	2010	2011	2012	2013	2014	Index %
Fires under MoD responsibility	111	224	276	101	135	134
Total damage (thousands CZK)	20,644.0	2,684.5	2,470.0	798.0	9,132.0	1,044
Salvaged values (thousands CZK)	484,710.0	27,673.0	92,300.0	128,425.0	13,237.0	10
Fires outside of MoD responsibility	4	17	12	9	6	67
Technical interventions under MoD	2,652	3,622	4,451	4,234	5,244	124
Technical interventions outside of MoD	45	8	7	18	23	128

Pursuant to Fire Act No. 133 of 1985 Coll., as amended, fire supervision in premises under responsibility of Ministry of Defence is provided by fire protection bodies of the MoD according to Article 85a. Military Fire Supervision body provides fire supervision of military objects, premises, military bases and in companies established by MoD according to Article 31. Military Fire Supervision body has 7 employees.

Military fire units operate as fire units according to Article 65a. Within the Czech Army, 424 firefighters serve in 16 fire units including two teams of reduced state, which are intended to support IRS in emergencies.





Interventions in districts and regions

Interventions in districts and regions Interventions total			FRS CR		Mu	nicipal VI	FU	Ente	rprises F	RS	Other	units	
District (region)	tot Number	al Ind. %	Number	Ind. %	% in	Number	Ind. %	% in	Number	Ind. %	% in	Number	% in
					total			total			total		total
City of Prague	10,275	88	8,673 949	95	84.4	407	32	4.0	1,187 20	95 29	11.5	8	0.1
Benešov Beroun	1,409 1,424	66 63	1,030	98 85	67.4 72.3	437 374	40 37	31.0 26.3	16	47	1.4 1.1	3 4	0.2
Kladno	1,649	91	1,303	100	72.0	316	67	19.2	25	86	1.5	5	0.3
Kolín	1,275	90	893	109	70.0	301	59	23.6	78	89	6.1	3	0.2
Kutná Hora	928	84	668	95	72.0	200	77	21.6	58	38	6.2	2	0.2
Mělník	1,484	56	945	84	63.7	335	34	22.6	202	40	13.6	2	0.1
Mladá Boleslav	1,607	68	1,145	94	71.3	242	85	15.1	219	25	13.6	1	0.0
Nymburk Praha-east	1,127	71 93	770 1,504	99 112	68.3 63.1	287 788	40 73	25.5 33.1	68 87	70 66	6.0 3.7	2 4	0.2 0.1
Praha-west	2,383 1,882	54	1,243	98	66.0	600	28	31.9	35	69	1.9	4	0.1
Příbram	1,487	86	1,004	102	67.5	453	63	30.5	28	112	1.9	2	0.1
Rakovník	773	84	498	96	64.4	264	69	34.2	10	67	1.3	1	0.1
Central Bohemian	17,428	72	11,952	98	68.6	4,597	48	26.4	846	41	4.8	33	0.2
České Budějovice	2,041	73	1,740	85	85.3	237	35	11.6	57	69	2.8	7	0.3
Český Krumlov	1,129	97	795	97	70.4	243	88	21.5	91	113	8.1	0	0.0
Jindřichův Hradec	1,315	96	831	103	63.2	457	90	34.7	27	47	2.1	0	0.0
Písek Prachatice	777 890	59 88	586 539	92 109	75.4 60.6	174 309	26 65	22.4 34.7	17 28	85 93	2.2 3.1	0 14	0.0 1.6
Strakonice	757	88	602	93	00.0 79.5	118	46	15.6	28	85	3.1	14	1.0
Tábor	978	71	711	87	79.3	236	48	24.1	27	42	2.8	4	0.4
South Bohemian	7,887	79	5,804	93	73.6	1,774	53	22.5	276	79	3.5	33	0.4
Domažlice	831	86	577	99	69.4	222	60	26.7	23	128	2.8	9	1.1
Klatovy	1,450	90	1,005	93	69.3	336	79	23.2	15	56	1.0	94	6.3
Plzeň-south	854	89	602	101	70.5	233	68	27.3	16	73	1.9	3	0.3
Plzeň-city	1,875	82	1,673	88	89.2	117	37	6.2	67	74	3.6	18	1.0
Plzeň-north	1,136 794	92	763 565	106 87	67.2	338	72 41	29.8	22 10	52 67	1.9 1.2	13 10	1.1 1.2
Rokycany Tachov	1,046	67 92	681	96	71.2 65.1	209 340	41 91	26.3 32.5	21	41	2.0	4	0.4
Plzeň	7,986	85	5,866	93	73.5	1,795	64	22.4	174	65	2.0	151	0.4 1.9
Cheb	1,394	93	946	99	67.8	359	93	25.8	89	60	6.4	0	0.0
Karlovy Vary	2,185	121	959	102	43.9	1,033	128	47.3	193	272	8.8	0	0.0
Sokolov	1,628	99	847	96	52.0	662	103	40.7	116	94	7.1	3	0.2
Karlovy Vary	5,207	105	2,752	99	52.8	2,054	112	39.5	398	116	7.6	3	0.1
Děčín	1,881	89	1,153	99	61.3	680	77	36.2	47	65	2.5	1	0.0
Chomutov Litoměřice	1,655 1,186	95 70	778 892	101 84	47.0 75.2	635 258	94 47	38.4 21.8	242 35	80 41	14.6 3.0	0	0.0 0.0
Louny	1,238	86	814	104	65.7	385	69	31.1	39	89	3.0	0	0.0
Most	1,380	103	865	101	62.7	194	115	14.0	321	99	23.3	0	0.0
Teplice	1,316	96	851	96	64.7	345	97	26.2	113	95	8.6	7	0.5
Ústí nad Labem	1,505	89	1,051	106	69.8	252	48	16.7	199	115	13.2	3	0.2
Ústí nad Labem	10,161	76	6,404	98	63.0	2,749	74	27.1	996	89	9.8	12	0.1
Česká Lípa	1,911	100	911	113	47.7	960	90	50.2	39	122	2.0	1	0.1
Jablonec nad Nisou	1,199	103	837	104	69.8	331	100	27.6	30	107	2.5	0	0.0
Liberec Semily	2,272	80 107	1,371 775	93 107	60.3 64.3	765 407	64 107	33.7 33.7	136 23	86 96	6.0 1.9	0	0.0 0.1
Liberec	1,206 6,588	94	3,894	107	59.1	2,463	83	33.7 37.4	23 228	90 94	3.5	2	0.1
Hradec Králové	2,205	98	1,505	102	68.3	630	82	28.6	51	119	2.3	19	0.8
Jičín	1,028	108	684	108	66.6	282	104	27.4	62	132	6.0	0	0.0
Náchod	1,530	106	991	107	64.8	526	106	34.4	5	45	0.3	8	0.5
Rychnov nad Kněžnou	1,331	114	699	122	52.5	428	115	32.2	204	94	15.3	0	0.0
Trutnov	1,580	109	985	120	62.3	582	96	36.8	11	79	0.7	2	0.1
Hradec Králové	7,674	106	4,864	111	63.4	2,448	97	31.9	333	100	4.3	29	0.4
Chrudim Pardubice	1,484	90 81	990 1,172	103 93	66.7 76.5	488 252	73 60	32.9 16.5	4 101	33 47	0.3	2 6	0.1 0.4
Svitavy	1,531 1,696	118	1,172	112	70.5	440	132	25.9	38	158	6.6 2.2	1	0.4
Ústí nad Orlicí	2,120	98	1,328	94	62.6	538	107	25.4	242	100	11.4	12	0.6
Pardubice	6,831	96	4,707	100	68.9	1,718	89	25.2	385	78	5.6	21	0.3
Havlíčkův Brod	1,551	90	1,140	96	73.5	337	77	21.7	74	80	4.8	0	0.0
Jihlava	2,052	96	1,438	98	70.1	395	77	19.2	120	800	5.9	99	4.8
Pelhřimov	1,556	89	1,041	98	66.9	499	74	32.1	3	30	0.2	13	0.8
Třebíč	2,254	111	1,533	109	68.0	458	130	20.3	263	98	11.7	0	0.0
Žďár nad Sázavou	2,243	100	1,359	100	60.6	753	101	33.6	18	58	0.8	113	5.0
Vysočina Blansko	9,656 1,548	98 107	6,511 990	100 110	67.4 64.0	2,442 533	90 102	25.3 34.4	478 16	85 94	5.0 1.0	225 9	2.3 0.6
Brno-city	4,088	96	3,565	95	87.2	357	87	34.4 8.7	65	94 86	1.0	101	0.0 2.5
Brno-county	4,074	124	2,797	122	68.6	1,143	126	28.1	84	108	2.1	50	1.2
Břeclav	2,083	153	1,200	139	57.6	814	174	39.1	21	72	1.0	48	2.3
	2/000		.,		0,10	0		0,	21				2.0

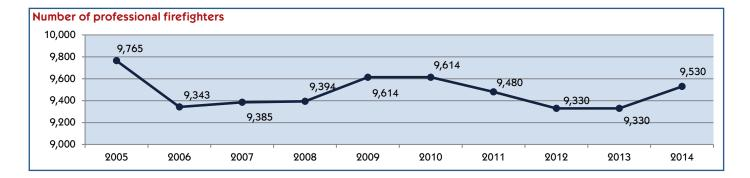
	Interve tot			FRS CR		Mui	nicipal VI	FU	Ente	rprises F	RS	Other	units
District (region)	Number	Ind. %	Number	Ind. %	% in total	Number	Ind. %	% in total	Number	Ind. %	% in total	Number	% in total
Hodonín	1,482	109	915	111	61.7	540	107	36.4	22	67	1.5	5	0.3
Vyškov	1,445	124	1,040	119	72.0	375	138	26.0	21	124	1.4	9	0.6
Znojmo	1,621	141	939	121	57.9	668	184	41.2	11	122	0.7	3	0.2
South Moravian	16,341	116	11,446	111	70.0	4,430	129	27.1	240	93	1.5	225	1.4
Jeseník	973	143	479	103	49.2	479	230	49.2	10	200	1.0	5	0.5
Olomouc	2,523	112	1,867	111	74.0	597	115	23.7	59	104	2.3	0	0.0
Prostějov	1,521	129	1,005	120	66.1	503	152	33.1	13	100	0.8	0	0.0
Přerov	1,669	116	1,193	108	71.5	388	136	23.2	88	173	5.3	0	0.0
Šumperk	1,419	111	866	112	61.0	519	107	36.6	34	136	2.4	0	0.0
Olomouc	8,105	118	5,410	111	66.7	2,486	136	30.6	204	135	2.5	5	0.0
Kroměříž	1,031	89	732	104	80.0	283	65	27.4	15	88	1.5	1	0.1
Uherské Hradiště	1,394	100	779	99	55.9	386	105	27.7	25	156	1.8	204	14.6
Vsetín	1,842	94	846	98	45.9	732	75	39.7	94	106	5.1	170	9.2
Zlín	2,025	100	1,308	97	64.6	577	93	28.5	123	95	6.1	17	0.8
Zlín	6,292	100	3,665	101	58.2	1,978	99	31.5	257	105	4.1	392	6.2
Bruntál	1,468	79	880	79	59.9	548	77	37.3	21	175	1.4	19	1.3
Frýdek-Místek	3,372	103	1,742	103	51.7	1,224	101	36.3	405	110	12.0	1	0.0
Karviná	2,888	92	2,258	96	78.2	506	74	17.5	117	98	4.1	7	0.2
Nový Jičín	2,430	96	1,146	93	47.2	1,171	98	48.2	112	96	4.6	1	0.0
Opava	2,133	88	1,244	92	58.3	719	80	33.7	168	92	7.9	2	0.1
Ostrava	5,235	67	4,166	64	79.6	526	76	10.1	537	101	10.2	6	0.1
Moravian-Silesian	17,526	83	11,436	80	65.3	4,694	87	26.8	1,360	102	7.7	36	0.2

Proportion of types of fire units in the total number of interventions

FRS CR	66.9% of all interventions.								
	Total of 241 fire units registered as of December 31, 2014.								
	26.8% of all interventions.								
Municipal VFU	Total of 7,077 fire units. From the total number as many as 883 (12.5%) fire units operated in only one intervention and 3,882 (54.9%) of them didn't operate at all. The main types of intervention of municipal VFU were fires, natural disasters and traffic accidents.								
Enterprises	5.4% of all interventions.								
FRS	Total of 97 fire units, from those 16 military fire units. The main types of intervention were technological assistances, technical interventinos and false alarms.								
Enterprises 0.8% of all interventions.									
VFU	Total of 144 fire units. The main types of intervention were fires and false alarms.								

Total number of firefighters in the Czech Republic (as of December 31, 2014)

FRS CR – total (15% woman rate)	10,508
professional firefighters (of which in fire units) civil employees	9,530 (6,476) 978
Enterprises FRS – professional firefighters	2,900
of which military firefighters	424
Municipal VFU a Enterprises VFU – voluntary firefighters	70,503



Incident in 3rd stage and special stage of alert

3rd stage of alert

March 2	historic cottage Libušín fire, Prostřední Beč- va-Pustevny, Vsetín district, high altitude ter-
	rain, the range of fire of 40 x 15 m, the in- fluence of strong wind, necessity of intense protection of the surrounding buildings, found
	3 pieces of propane-butane cylinder, 13 fire units, direct damage of 80.5 million CZK
March 11	bush fire on the area of 300 hectares, mili- tary area Hradiště, Karlovy Vary district, in- accessible terrain, deploying helicopters with
	buckets, Army intervention, 10 fire units, di-
April 20	rect damage of 2 million CZK electroplating operation fire, Lanškroun, Ústí
. ipin 20	nad Orlicí district, thick smoke, used thermal imager, presence of 5 propane-butane cylin-
	der, shuttle remote water transport, 13 fire units, direct damage of 80 million CZK
June 11	forest fire, Horní Lhota, Blansko district, in-
	accessible terrain, deploying helicopters with buckets, 600 m hose remote water transport,
	used 140,000 liters of water, 15 fire units, di-
	rect damage of 20,000 CZK, salvaged value
June 12	of 1 million CZK high-rise industrial building fire, Plzeň-Litice,
	number of gas cylinders in the object, 6 peo-
	ple evacuated, foam fire truck deployed, 13 fire units, direct damage of 35 million
	CZK, salvaged value of 10 million CZK
July 23	harvested straw fire on the area 1000 × 400 m,
	Boharynĕ-Trnava, Hradec Králové district, affected by strong wind, 13 fire units, direct
	damage of 200,000 CZK, salvaged value of
July 25	400,000 CZK corn field fire on an area of 10 hectares,
5uly 25	Kozolupy, Plzeň-north district, rapid spread,
	rapid changes of direction, 12 fire units, di- rect damage of 280,000 CZK, salvaged value of 1.5 million CZK
July 26	forest fire on the area of 8 hectares,
	Dašice-Velkolánské, Pardubice district, hose
	remote water transport, 11 fire units, direct damage of 80,000 CZK, salvaged value of
	1 million CZK
July 26	corn field fire on the area of 2 hectares, Tuř-Hubálov, Jičín district, rapid spread
	caused by wind, pumping station set up
	by the local fire tank, 11 fire units, direct
	damage of 20,000 CZK, salvaged value of 600,000 CZK
August 8	fire in the canteen, Stará Boleslav, Prague-
	east District, deployed high-rise fire equip- ment, interregional assistance requested, 21
	fire units, direct damage of 6.5 million CZK,
August 20	salvaged value of 10 million CZK 150 bales of straw fire in the open area, Odo-
August 20	lena Voda, Prague-east district, heavy equip-
	ment raking, hose remote water transport,
	protection of adjacent buildings, 10 fire units, direct damage of 90,000 CZK, salvaged val-
	ue of 3 million CZK
September 10	searching for missing child, Miřetice-Klášter- ec nad Ohří, Chomutov district, 17 fire units
	in cooperation with the Police
September 12	production hall fire on the area of 14×42 m,
	Skuteč, Chrudim district, adjacent office building endangered, the presence of large
	amounts of combustibles and several weld-
	ing sets, propane reservoir behind the object, 11 fire units, direct damage of 50 million
	CZK, salvaged value of 2 million CZK



November 1	former spa hotel Rozkvět fire, Mariánské Lázně, Cheb district, deployed high-rise fire equip- ment, shuttle remote water transport, 13 fire units, 1 firefighter injured, direct damage of 2 million CZK, salvaged value of 3 million
November 2	haystack and warehouse fire, Slavětín nad Metují, Náchod district, rapid spread of fire and transfer to adjacent hall, shuttle remote water transport, 14 fire units, direct damage of 5 mil- lion CZK, salvaged value of 5 million CZK
November 18	multipurpose hall fire, Krásno nad Bečvou, Vsetín district, presence of acetylene and propane-butane cylinders, deployed high- rise fire equipment, 23 fire units, direct dam- age of 15 million CZK

Special stage of alert

- January 31 bakery fire, Kladno-Kročehlavy, polystyrene fire during reconstruction, 2 people rescued, use of thermal imager, intervention commander staff set up, rapid fire development, 36 fire units, direct damage of 289 million CZK, salvaged value of 1.5 billion CZK
- August 8 wood veneer processing factory fire, Kralupy nad Vltavou, Mělník district, the size of the hall 20 x 60 m, fire development to the adjacent hall, intense burning and construction collapse, 5 propane-butane cylinders handed out, protection of diesel tank with a capacity of 6000 l, 15 people evacuated, deployed high-rise fire equipment, 25 fire units, direct damage of 30 million CZK, salvaged value of 10 million CZK
- September 4 collapse of the bridge structure, Vilémov, Havlíčkův Brod district, 6 people trapped, 4 death, deployed echolocation and search camera, canine and USAR team intervention, deployment of heavy construction equipment and suction dredger, 18 fire units landslides due to torrential rains, Dolní Věs
 - tonice, Břeclav district, 20 people evacuated, geologist and structural engineer expertise, use of heavy machinery of FRS Rescue Unit, pumping water from flooded buildings, 13 fire units
- September 15 landslides due to torrential rains, Strachotín, Břeclav district, 6 houses evacuated, disconnected gas supply of the whole area, geotechnical engineer expertise and use of heavy machinery of FRS Rescue Unit, a total of 900 tons of soil excavated, used geonets anchored with 2 m long nails (total 300 pieces), 14 fire units

September 17 landslides due to torrential rains, Bulhary, Břeclav district, deployed a flying drone, geological exploration, use of heavy machinery of FRS Rescue Unit, preventive works against further landslides, 40 fire units

October 16 ammunition depot explosion, Vlachovice-Vrbětice, Zlín district, missing 2 people, subsequent detonations at irregular intervals, nearby villages evacuated, damage to property has not been quantified, 26 fire units, Army units deployed, intervention still ongoing in 2015

📕 Fire in bakery, Kladno

The fire in bakery complex in Kladno, which was announced on January 31, necessitated an intervention lasting more than three days. The complex consists of buildings which were originally designed as a meat-packing plant. Baking hall is an object with a height of 6 m (94 x 100 m). Next to it there is the building of confectionery production and administration building of the original cold store (60 x 80 m), lined with 50 mm polystyrene insulation and automated mass refrigeration warehouse (184 x 54 m) commissioned in 2013. In connection with the launch of a new operation, the decision to reconstruct the original cold store building was made by the company management. The related demolition and construction work was a cause of fire.

The incident was announced to emergency line on January 31 at 8.50 am. After the arrival of the first fire unit, a survey has found that the outbreak of fire is the original frozen food store, where the construction and reconstruction work was conducted. The rapid development of the fire could not be stopped by company employees using portable fire extinguishers. Due to the structural design of buildings and thick layers of insulating polystyrene causing intense burning material and spread of fumes in the ceiling space and ventilation way into adjacent buildings where the workers were no longer able to self-evacuate. Therefore, it had to be decided on a controlled evacuation with lead-out masks. Next task was to protect the modern building of automated refrigeration warehouse. Police helicopter

Collapse of a road bridge, Vilémov

On September 4 at 14.42 the operator of emergency line received a report about the collapse of bridge from 1926, which just underwent an extensive renovation. Already the first information from the reporters showed clearly that large numbers of people could be injured in the event. At least 6 workers were present directly at the construction site during the collapse and the presence of other people could not be excluded.

After the arrival of first fire units to the venue they had found one injured worker, who also confirmed the smothering of another 5 persons under collapsed structures and also determined their approximate location. Subsequently, another worker was found, partially swamped. Hydraulic extrication equipment was used of his disengagement. The whole situation was complicated by the risk of a landslide due to a considerable waterlogged terrain. The incident commander decided on the profession USAR team and IRS Canine team for scree search. Furthermore, Rescue Unit heavy machinery with slot camera was called. Dog handlers with dogs gradually marked the places where there were people buried. These areas were explored by echolocation and slot cameras. Because there were no signs of life, it was decided to use heavy equipment to remote parts of the bridge and pneumatic and electric hammers at the site of the collapse. There was also suction dredger deployed for faster removal of debris. The bodies of four buried

Mountain cottage fire, Pustevny

The fire of mountain cottage "Libušín" in Beskydy was reported on March 2, 2014 at 00.17 am. Cottage was built between 1897-1899 at an altitude of 1018 m. From 1995 to 1998, it was renovated and became a national cultural monument. The building was equipped with electric fire alarm with remote transmission of information and electronic security system.

After the arrival of the first units a survey has found that this is a fire on an area measuring approximately 40 x 15 m. The fire development was adversely impacted by strong winds that threatened its transfer to the surrounding buildings of hostel Maměnka and Koliba U Záryše object. The second and then third stage of alert were gradually declared. During the intervention two propane-butane cylinders were discovered, that had to be intensely cooled. Despite the intervention fire gradually spread across the roof structure of the building by wind. Intervention was also complicated by problems with the supply of fire-fighting water due to inefficient fire hydrant and



equipped with a spherical camera and thermal imager was also called to action.

Liquidation of the fire was reported on February 3 at 10.15 am. Total of 36 fire units with 103 fire trucks intervened gradually on the site, also two vehicles equipped with high-pressure fire-fighting equipment COBRA were deployed. Direct damage was estimated to CZK 289 million, salvaged values to CZK 1.5 billion.



workers were gradually freed and after assurances from construction companies and citizens of neighbouring municipalities that not another person is missing, activity was temporarily terminated. Upon definitive cessation of intervention next day the intervention site was handed over to the construction company responsible for the reconstruction of the bridge.



low pressure in the water network. Therefore, it was decided to use long-distance transport of water. Also snow making equipment was used to support the intervention. High-elevation fire equipment was used on the spot. At 01.09 am the overall collapse of the superstructure and roof structure occurred. Liquidation of the fire was reported at 12:40 pm.

Incident at Military Technical Institute, Vlachovice-Vrbětice

In the morning of October 16, 2014 there was a fire of one of the storage buildings on the premises of the Military Technical Institute, in the village Vlachovice-Vrbětice, Zlín district. On the basis of notifications to 112 IRS components (FRS of Zlín Region, Police of Zlín Region, EMS of Zlín Region and the mobile unit of the Regional Hygiene Station of Zlín Region) arrived in the place of the event.

In accordance with Article 19 of Integrated Rescue System Act, the first commanding officer of Fire and Rescue Service became the leader of intervention and then because of the prevailing pyrotechnic work on-site and guarding the building, the police officer took over the command later the same day. The fire commander of the Zlín Region, due to extensiveness of the fire and the estimated need for forces and mean, asked for a declaration of highest level of alert. Because of the inability to extinguish a fire that was accompanied by detonations and in terms of immediate threat to the lives of fire fighters, the incident commander ordered all fire units retreat to a safe distance from the burning building No. 16. The area also left all present persons, excluding two employees of the facility who, according to testimony, were inside the building and perished.

Approximately 15 minutes after the retreat a huge detonation and a strong shock wave in the building No. 16 occurred. Because of the threat level and extent of emergency, in accordance with the IRS decree, a special stage of alert was declared for the point of impact. The incident was communicated to all levels of command of Fire and Rescue Service and the Police. Crisis staffs were summoned and the population of surrounding communities was informed of the situation. Police patrols have closed access roads to the place of the event and safety zone within a radius of about three kilometers from the site of the event was set. Fire and Rescue Service units assisted onsite, where they have built facilities for the intervention commander staff and intervention personnel.

Other IRS components gradually joined the operation, including military police. A military helicopter was used for aerial survey of the scene and its surroundings, as well as police helicopter with thermal imaging. The survey was also conducted with unmanned flying equipment - drone. Based on Government Resolution of November 3, 2014, the Army was called to perform the tasks of Police in Vrbětice.

In connection with the incident and at the request of the Governor of the Zlín Region on November 6, Fire and Rescue Service of the Czech Republic initiated a central coordination of rescue and relief work in accordance with Article 7 section 3 of the IRS Act. Since then, Fire and Rescue Service of the Czech Republic through the Operational and Information Cen-

Subsequent investigation showed that although the fire was detected by electric fire alarm system, this information was not passed on to Fire and Rescue operational centre. Cause of fire was defective chimney. A total of 13 fire units intervened. Damage caused by the fire was estimated at about 80 million CZK.

tre and the expanded staff of FRS, fulfills following tasks in the central coordination of rescue and relief work:

- demands and decides on the deployment of forces and means of the IRS assigned to the Central Emergency Plan and coordinate their involvement in the rescue and relief work,
- demands and decides on the deployment of forces and funds from abroad and coordinate their involvement in the rescue and relief work,
- decides on the deployment of fire units within interregional assistance,
- coordinates fire units interaction with other components of the IRS nationwide,
- organizes interregional transfers of fire units and interregional movement of forces and means of the IRS,
- through regional FRS operational centers receives aid requirements for a given territory,
- accepts offers from corporations, civil society groups and individuals comprising assistance in carrying out rescue and relief work and to implement measures to protect the population,
- decide on the introduction of civil protection measures nationwide,
- maintain connection with all activated regional crisis management staffs through regional FRS operational and information centers.

On October 22, following the progress of pyrotechnical work, was decided to extend preventive actions for the next two days. The main prepared measures were the evacuation of the affected municipalities or their parts for as long as necessary. On October 23 and 24 the planned evacuation of several communities was executed. The reason for the evacuation was to allow survey of several dangerous places in the area and prevent the danger of possible explosions. The evacuation buses were prepared by professional firefighters and contract BUS carrier, and ambulances for transporting immobile citizens, to evacuation centers in Slavičín, Vlachovice and Valašské Klobouky. Part of the measure was to ensure the availability of medical care and food supply for the evacuees. Most of the prepared measures were not realized in the end because the citizens used the help of their families and friends. Evacuated areas were guarded by Police. The survey work was done quickly and evacuated people could return home on October 24 a few hours earlier than planned. The large share on successful implementation of the evacuation had mayors of the affected municipalities and the mayor of the municipality Valašské Klobouky.





On 3 December there was an explosion in object No. 12. No one was killed or injured. In the security perimeter of the object are municipalities Haluzice and Lipová, which must have been evacuated as a result of this incident. A total of 438 people were evacuated, and except for citizens of those communities, Vlárské strojírny Slavičín and Secondary Technical School Slavičín were evacuated. Based on the exploration and development of the overall situation, the evacuation ended after two days. During subsequent pyrotechnic survey conducted closer the blast, it was found that the roof of object No. 11 was penetrated by fully functional artillery shell that is captured in the roof space of the building. The building No. 11 has stored a few thousand of similar shells. The Security Council of Zlín Region summoned immediately, consider all the risks, and on December 5 at 18.45 the evacuation of Haluzice and Lipová was conducted again, as those inhabitants could be a risk for their lives. On Saturday, December 6 in the morning about 1,500 people were evacuated from villages Vlachovice a Vrbětice. Pyrotechnical squad conducted additional survey, and because there were no other unforeseen circumstances, the evacuation was the same day, December 6 in the evening, gradual-

ly ended in communities Vlachovice and Vrbětice and then later in the morning Sunday, December 7 in villages Haluzice and Lipová.

The causes of the explosion objects No. 16 and No. 12 are currently under investigation. In the case of the explosion of the first object can be considered a human error when handling ammunition. One of the versions of the investigation in both cases is also committing an intentional crime.

Rescue work still persist. The situation on site of intervention is sustained, controlled by members of the IRS. Members of Police Pyrotechnic Service continue clearing munitions scattered around other storage buildings and check the integrity of the roof. Their job is to be especially appreciated because every day risking their lives carry out necessary operations amid "minefield". As soon as circumstances allow, garbage leftover ammunition will be transferred to customers, to another warehouse or to reactivated ammunition depot in Květná. Warehouses in Květná will be secured in accordance with military standards and will ensure both security personnel of the ACR, with the presence of independent fire unit. The current course of action can be assessed as fully professional and compliant with legislation in the IRS.

Czech Republic's participation in international exercises

International IRS tactical exercise - plane crashes in inaccessible terrain - Zlín Region, Slovakia

Mountainous and heavily forested terrain along the border between the Czech and Slovak Republic, between the villages Žítková and Horna Súča, became on May 15 the scene of international tactical exercise of both countries IRS. The purpose was to practice the type of activity intervention and collaboration of all basic IRS bodies on case of aircraft crash in difficult border terrain, with a focus on search and rescue of injured persons, perform pre-hospital emergency care in conditions of mass misery and coordination of joint intervention commander staff. The part of the Exercise was also mutual cooperation of all operational management centers.

The simulated incident was in flight operations on the border of the Czech Republic and Slovakia. During the service parachute flight of L-410UVP with 16 passengers on board and two crew members plane accidentally collides with Cessna 172. When attempting an emergency landing, the aircraft crackled and part of its hull shattered in area of almost one kilometer. The passengers of the crashed plane were scattered on the territory on both sides of the border. In Cessna 172, one crew member was killed and two were seriously wounded and wedged in the fuselage near the village Stehlíková.

The exercise has involved nearly 200 firefighters, police officers and medical rescue workers from both countries. Police were also deployed dog handlers, road police and the Police Air Service helicopter also assisted in the search. In the

International IRS tactical exercise "DRILL 2014"- Ústí nad Labem Region

On September 16, near the border crossing Hora Sv. Šebestiána, Chomutov district, international tactical exercise "DRILL 2014", which simulates a situation of significant threats to the safety and reliability of the electricity transmission system due to failure of the international interconnector with Germany and potential associated emergencies took place. The aim of the exercise was to practice a coordinated intervention of the Integrated Rescue System using the emergency plan for the borders with Germany during the liquidation of consequences of natural disasters and related emergency and to test preparedness transmission system operators of both countries to restore strategic lines.

Due to extremely adverse weather conditions two anchor towers of twin border interconnector V445 / V446 from Bohemia to Saxony were destroyed. It was decided to immediately launch the coordinated development of alternative transmission routes in order to bring the damaged international line up as soon as possible. With regard to the inaccessibility of the terrain and speeding up the construction Army helicopter was used for the transport of selected components. The situa-



roles of victims were the professional firefighters - members of posttraumatic intervention care team FRS of Zlín Region, students of Higher Health School Zlín and Slovak professional firefighters. The exercise confirmed the ability of the IRS to handle challenging situations such as aircraft crash in inaccessible terrain and also the ability of individual commanders respond flexibly to unexpected scenarios exercise, which previously did not know about.



tion on intervention site was greatly complicated by forest fire, which was started during a storm and the subsequent electric



discharge. Fire units of both countries have jointly participated in dealing with a fire near the border. Police was directing traffic and implemented measures at the state border. During the liquidation of fire, one firefighter was injured, and it required the intervention of EMS and his transport to a hospital.

Exercise was attended by 13 fire units (68 firefighters) from the Czech Republic and 3 fire units from Germany (35

Major tactical exercises of IRS in the Czech Republic

Tactical exercise "METRO 2014" – City of Prague

In the night of October 22, joint tactical exercise of IRS and other emergency management entities took place in the City of Prague under the name "METRO 2014". Exercise was carried out on three underground stations. Further operation then followed in selected hospitals in Prague. Tactical exercise was carried out at tactical, operational and strategic levels in accordance with the IRS type of activities for joint intervention "Responding to chemical attack in the subway". The aim of the tactical exercise METRO 2014 has been practicing the deployment and interoperability of the IRS and other bodies involved in rescue and relief work immediately after the chemical attack in the subway.

A crucial part of the exercise was intervention in the underground station Anděl, where there was a terrorist attack by dispersing chemical warfare agents sarin. At the moment of arrival of the first fire unit 58 passengers are situated in the station. IRS intervention was based on coordinated action onsite. The main tasks of exercise was rescue of people and disposal of chemical warfare agents. After dry way decontamination, rescued people were transferred to the care of EMS of Prague, who delivered affected people to hospitals. Exercise took place simultaneously on adjacent metro stations Karlovo náměstí and Smíchovské nádraží, where the further spread of chemical warfare agents was expected.

Decontamination stations were built in front of four Prague hospitals (General University Hospital, University Hospital Vi-

Tactical exercise "RAFEX 2014 - Railway Accident Field Exercise" – Olomouc Region

From May 27 to May 29 IRS and crisis management bodies RAFEX 2014 was held in Olomouc Region. The aim of the exercise was to rehearse procedures for the involvement of crisis management of the municipality Prerov and Olomouc Region to coordinate rescue and relief work in dealing with emergencies on rail. Exercise itself had two parts, the staff and practical. With regard to the fact that the civil protection module - an advance medical unit - Traumateam Czech Republic was involved in the exercise, it was necessary to create the environment simulation of sending this module abroad. Due to the efforts to practice as much activity as tactical as well as strategic plane, the exercise was divided into several stages.

The practical part of the exercise was to practice the procedures of the IRS in the Olomouc Region according to the IRS type of activities "Traffic accident", "IRS intervention in emergencies with large numbers of wounded and victims" and tactics joint action on rail with Railway fire units. The theme of the exercise was an accident of train, passenger car and van. At the accident site were located 10 injured persons.

The main part of the exercise focused on an incident with a large number of injured on the railways. Due to waterlogging of railway tracks a train transporting passengers derailed and then crashed into a freight train carrying hazardous substance - sulfuric acid. A total of 13 fire units intervened. Intervention commander staff was built in place of the event and intervention site was divided into three sections: saving people, intervention on the hazardous substance and decontamination of casualties. Firefighters used START method to sort injured people, extricated people from the overturned wagon and transported them to the place of decontamination. Special experience and technical resources of Railways fire units were utilized in the intervention. After decontamination, persons were handed over to the local emergency medical service, which ensured the transfer of wounded to Traumateam. firefighters), army helicopter (4 members), Police Air Service helicopter (3 members), ČEPS (Czech Transmission System Operator) emergency team (20 persons), 2 police patrols (4 members), 1 ambulance of EMS Ústí nad Labem Region (doctor +2), Police technicians for video transmission and using drone (6 persons), about 31 emergency and technical vehicles and 143 trainees persons altogether.



nohrady, University Hospital Motol and Thomayer Hospital), which was decontaminating passengers who left the subway area before the arrival of fire units. 24 people were treated there. Doctors of the Central Military Hospital - Military University Hospital Prague received 6 people from the IRS together with the Army detachment. Total of 78 people were decontaminated and treated with. Decontamination station in place of the intervention took care of 41 intervening people. The whole exercise was attended by 808 people.



Unhurt people were given psychosocial support. EMS of Olomouc Region was not taking part in the exercise, its operation was simulated by personnel of University Hospital Olomouc. The whole situation was also complicated by the fact that the injured person has not spoken Czech, but English only, which significantly impeded communication.

Rafex 2014 exercise involved more than 20 organizations and nearly 550 people. The exercise confirmed the effectiveness of the system cooperation between FRS of Olomouc Region and crisis management team of Přerov and Olomouc Region Crisis Staff in coordinating rescue and relief work. IRS components could try out cooperation in carrying out rescue and relief work and got familiar with the organization and specific procedures for intervention by the railways. At the same time they practiced the principles and procedures for sending civil protection module - Traumateam - for international rescue operation.

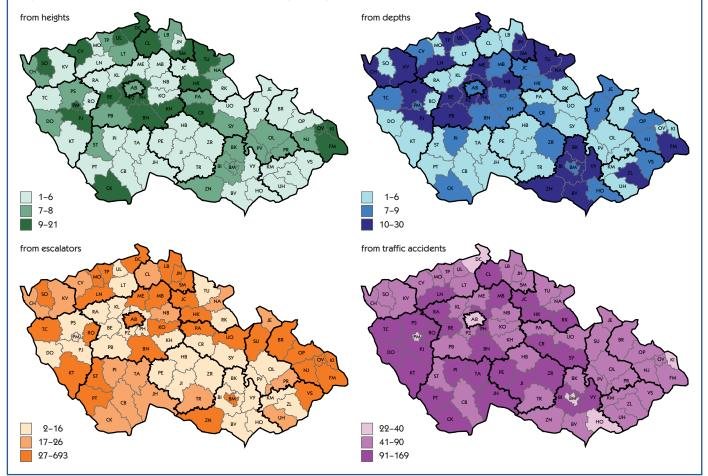
Number of particular activities of fire units									
Activity type	FRS (Number	CR Ind. %	Municipa Number		Enterpris Number		Enterprises VFU Number	Tota Number	
fire assistance	329	85	300	86	58	78	10	697	85
assistance with searching/destroying explosives	123	132	26	217	10	250	1	160	147
recognition	87,068	101	28,747	87	6,362	79	540	122,717	95
fire extinguishers	374	89	238	114	93	103	22	727	102
simple extinguishing equipment D stream water	1,744 214	108 108	1,106 120	115 125	158 18	119 106	4	3,012 353	111 114
C stream water	4,355	108	4,280	123	410	100	101	9,146	102
B stream water	225	92	209	69	14	157	0	448	80
monitors	376	111	422	110	50	94	1	849	110
high pressure water	6,624	103	1,892	100	292	101	12	8,820	102
high expansion foam	0	0	0	0	2	50	0	2	40
medium expansion foam	127 87	81	9 21	82 162	11 14	65 74	0	147 123	79 68
low expansion foam detergent	364	110 110	147	130	14	108	2	526	114
powder from mobile equipment	1	14	2	100	0	0	0	3	27
intert gas from mobile equipment	22	122	0	0	3	50	0	25	100
special technical equipment	214	107	48	86	6	120	0	268	102
water pumping	1,211	61	2,306	39	191	49	26	3,734	45
hose remote water transport	40	91	136	75	8	267	0	184	80
shuttle remoter water transport	310	104	1,002	111	35	140	2	1,349	110
water refilling	1,157 802	95 94	2,238 369	105 88	139 88	98 94	12 24	3,546	101 92
cooking natural ventilation	3,293	94	873	95	258	94 118	49	1,283 4,473	92
forced ventilation	1,392	93	430	113	71	87	0	1,893	97
insultation, separation of materials	68	87	14	117	8	67	3	93	88
neutralisation	51	170	3	50	12	120	1	67	146
dilution	60	103	22	122	25	104	1	108	108
agents transfer	250	87	23	57	17	59	5	295	81
spill bordering and obstructing	921	99	154	90	53	75	14	1,142	97
agent collection after leakage (excl. oil products)	362 699	126	33	70	58	105	10	463	120
identification of spilled agent sampling	699 277	113 134	63 14	115 140	49 2	114 67	13 14	824 307	113 130
gas concentration measurement	1,990	112	48	218	112	84	9	2,159	111
accident site securing	12,746	112	2,323	108	595	106	11	15,675	111
removing the effect of traffic accidents	10,450	108	1,699	107	567	115	8	12,724	108
traffic regulation on roads	8,127	110	2,534	116	113	100	3	10,777	111
obstacles removal	14,016	94	5,983	78	988	70	20	21,007	88
oil leakage removal - vehicles fillings	11,015	115	1,903	125	444	98	26	13,388	115
fire protection measures environmental protection	11,499 1,120	112 111	1,312 725	122 65	142 39	160 57	4	12,957 1,885	113 82
lighting the place of action	2,558	100	1,087	96	130	126	0	3,775	99
water surface intervention	390	67	130	36	6	29	0	526	54
underwater intervention	219	67	104	36	1	50	1	325	52
operation of hazardous equipment	49	71	20	133	5	125	1	75	84
temporary repair	1,036	89	215	71	105	81	7	1,363	85
constructions dismantling	2,322	92	1,813	69	119	102	11	4,265	89
utilities closing breaking into closed spaces	2,377 11,935	94 86	378 1,052	83 107	64 100	93 87	7	2,826 13,088	93 88
snow and ice removing	51	11	1,032	13	13	16	1	84	12
intervention at the height using climbing equipment	494	94	86	72	24	29	4	608	83
height and depth interventions	3,528	88	579	76	89	77	1	4,197	86
Searching for persons	894	94	583	91	52	137	6	1,535	94
searching and rescue of persons from water	156	75	42	49	0	0	0	198	67
disengagement from depths	153	88	29	107	6	200	1	189	93
disengagement from heights disengagement from crashed vehicles	128 1,178	96 105	11 235	61 117	1 36	9 124	0	140 1,450	86 108
disengagement from lifts	884	78	235 51	102	85	92	10	1,430	79
disengagement from collapsed buildings	36	133	14	140	1	100	0	51	134
patient transport	5,238	121	818	138	402	59	50	6,508	115
other rescue of persons	1,422	106	256	97	25	57	9	1,712	103
prehospital care	3,449	116	794	130	244	51	139	4,626	110
cooperation on medical care	3,548	119	426	130	39	76	7	4,020	120
items disengagement	665	87	203	52	34	65	1	903	75
animal netting and search capture and destruction of vermin	759 3,610	127 130	240 1,114	108 64	21 123	57 123	1 5	1,021 4,852	119 105
evacuation of persons from objects	3,010	97	1,114	64	71	125	1	4,852 504	89
evacuation of persons territorial	44	73	10	16	15	250	0	69	52
evacuation of property	294	110	298	55	7	87	1	600	74
evacuation of animals	614	105	160	75	9	90	0	783	97
establishing and running of evacuation center	8	160	6	43	0	0	0	14	67

Number of particular activities of fire units

	FRS	CR	Municip	al VFU	Enterpris	ses FRS	Enterprises VFU	Tot	al
Activity type	Number	Ind. %	Number	Ind. %	Number	Ind. %	Number	Number	Ind. %
dangerous area marking	374	111	124	67	11	74	2	511	95
decontamination of persons incl. Firefighters	48	120	4	36	6	150	0	58	104
decontamination of equipment	36	124	3	20	10	500	0	49	107
transport of drinking water, food and survival supplies	39	68	30	29	2	100	1	72	43
distribution of drinking water and food	121	105	40	80	3	150	1	165	98
shelter commissioning	1	33	0	0	0	0	0	1	33
provision of technical components to IRS bodies	334	97	33	100	6	120	3	376	97
logistics	241	74	213	63	5	50	1	460	67
river and water streams monitoring	351	54	305	46	5	20	0	661	49
waiting for special services	1,577	102	271	96	188	119	3	2,039	103
photo and video documentation	13,878	134	1,215	173	986	122	2	16,081	135
thermocamera usage	2,654	560	104	650	81	675	1	2,840	566
back-up on incident site	1,823	109	4,192	115	162	99	8	6,185	112
backup on home base	35	106	800	79	0	0	2	837	79
backup on other base	233	109	878	101	3	150	1	1,115	102
other	4,764	92	1,740	62	482	94	18	7,004	82
no intervention after arrival	1,957	238	874	104	71	104	1	2,903	100
Total	260,918	103	83,495	88	15,376	86	1,261	361,050	98



People rescued 2010-2014 (number of interventions per 100,000 inhabitants)



Monitoring of other activities of fire units

Since January 1, 2014, there was a change in the fire units activities monitoring in relation to statistical events monitoring.

- The essence of change in the monitoring is to differentiate the two basic categories of data:
- interventions recorded using the "intervention report",
- other activities, recorded using the "activity report".

Change in monitoring concerns distinguish data recorded from FRS fire units, Rescue Unit, Railway fire units and municipalities VFU, while the transfer of data from VFU is voluntary. There will be no evidence of other activities from enterprises fire units. Only interventions continue to be monitored from these units.

The essence of the newly introduced method of recording is to distinguish:

- interventions carried out in the operational management and recorded via the intervention report, where it is a record of the performance of the fire units basic tasks according to Article 70 of Fire Protection Act No. 133 of 1985 Coll.), ie. the activity in a situation where the risk of delay occur.
- This is the event where the fire unit performs firefighting, rescue work, tasks in the field of civil protection and other tasks to reduce the immediate effects of risks arising from incidents. The activities are performed at an appropriate stage alarm and fire unit activation is carried out in a timely manner (according to Article 11 of Decree No. 247 of 2001 Coll.).
- other activities conducted in organizational management and registered through the activity report, which is a simple record of providing non-emergency services or works (eg. in accordance with Article 97 of Fire Protection Act), which are usually reported and agreed in advance and subsequently performed in a suitable / agreed planned time. These are activities related to the fire units basic tasks:
- when it is not an immediate threat, or fire units perform these activities for the prevention of potential threats, eg. liquidation of wasps or hornets, opening of apartments and elevators, working at height when removing snow overhangs and icicles. These activities, in the case of imminent risk of delay, may be included in the operational management and timing performance then must correspond to the risk of delay;
- 2) conducted by fire units outside the station, which
 - a) are pre-negotiated with service officer or fire unit founder,b) have been announced to or agreed with operational and information center as a service to FRS, to other fire

unit, to any entity (eg. police or municipality) at their request, eg. work with special technology assistance, filling the drinking water reservoirs, surfaces irrigation

c) after leaving the station are on-site classified as not a rescue or liquidation work (of which, for example. sub-sequently become a "false alarm" or "units abuse ").

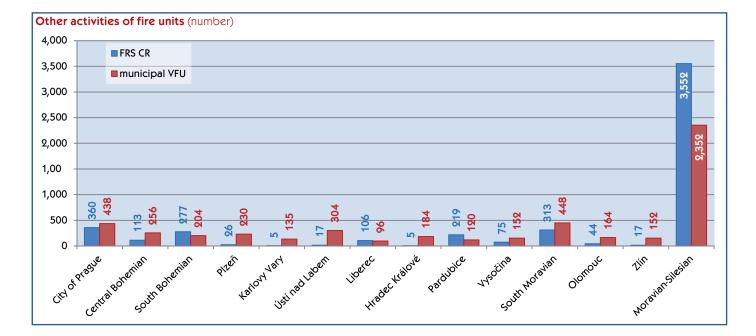
Other activities are non-emergency services or works for reimbursement of costs incurred, provided that it is the work and services related to the fire units base tasks and operational capacity of the fire unit is not compromised.

The main reason for changes in monitoring activities and their evidence was a need for a comparable data on interventions carried by fire units in operational management. Another reason was the need for a clear and transparent interregional evidence of other services or works done by fire units, especially if they were provided for the reimbursement of costs incurred (in accordance with Article 97 of Fire Protection Act). It was also necessary to clarify the methodological approach to monitoring tasks carried out in the operating and organizational management, in particular:

- the need for clarification of statistical events monitoring done by regional FRS,
- the need to specify which data will remain at the regional level and which data will be sent to the General Directorate,
- need to specify which activities are to be newly registered in the statistical events monitoring or other registers (eg. activities of operational management centers in the field of crisis management and humanitarian assistance without activating the fire units, as well as some activities of chemical laboratories).

From the system perspective, monitoring and summarization of data on other activities of fire units units brings a fundamental change in the approach to statistical events monitoring. First, in the databases of statistical events monitoring a comprehensive overview of the total response actvity is gradually formed (especially in Fire and Rescue Service). This is extremely important in relation to the assessment of the needs of the funds allocated for the intervention area. There is a more complete picture of the actual amount and scope of work performed by fire units with the funds allocated from the state budget and funds received from other (eg. regional) sources.

Change in monitoring operations carried by fire units is important not only for assessing the cost-effectiveness, but also to better inform the public about the scope and results of socially beneficial work of fire units.



Emergency calls

Emergency call is the most frequent way how to call for assistance or how to notify about information important for public safety. Emergency call works:

- continuously,
- for all citizens,
- throughout the territory,
- free of charge,
- in all telephone networks,

• and from any voice terminal equipment of telephone networks.

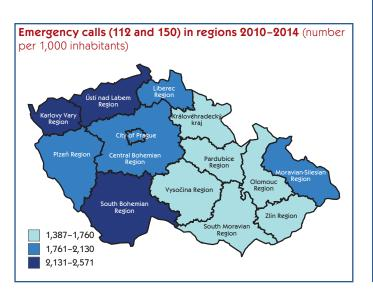
Emergency call is a service of the state, which provides protection of basic human rights – to protect life, health and property. Pursuant to information from an emergency call the IRS bodies begin its activities, especially they deploy units to the spot of reported events. This information is transmitted electronically as data messages to the operational centres of the IRS bodies.

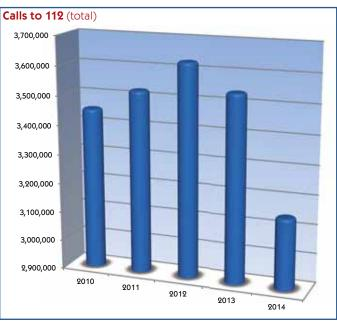
FRS CR receives emergency calls to national emergency call number 150 and to single european emergency call number 112. To receive emergency calls FRS CR operates advanced nationwide telecommunications technology, deployed

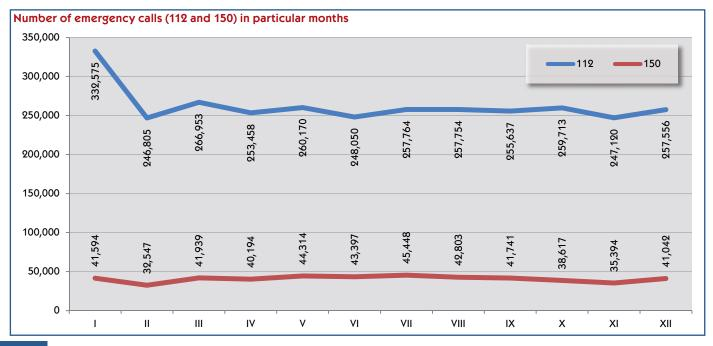
in 14 regional call centres. All emergency calls to 112, all emergency calls to 150 from mobile phones, and all emergency calls to 150 from fixed telephone network are dispatched through new technologies.

Single european emergency call number 112 can be reached free of charge with fixed and mobile devices in all EU Member States and also in several non-EU states - Montenegro, Norway, Liechtenstein, Island and Turkey. Deployment of 112 is expected in Ukraine, Russian Federation, Bosnia and Herzegovina Macedonia and Serbia. Bulgaria, Denmark, Finland, Island, Malta, Netherlands, Portugal, Romania and Sweden has made 112 the sole emergency call number. In the Czech Republic 112 is operated alongside with national emergency call numbers.

In 2014 the total number of 3,632,585 calls was received by FRS PSAPs, from which 3,143,555 calls was to single Europeand number 112 and 489,030 calls to national number 150.









Basic indicators

Туре	Hodnota
Number of fires	17,388
Losses (CZK)	2,198,327,400
Salvaged values (CZK)	11,533,463,000
Deaths	114
Injuries	1,179

In 2014, compared to 2013, number of fires increased by 1.4%, losses decreased by 8.5%. Total of 302 major fires (loss over 1 million CZK), i.e. 1.7% of all fires, caused 74\% of over-

all damage. Number of casualties raised by 2.7 % and injuries raised by 0.8 %.

Firefighters rescued 730 persons in fire operations and 5,969 persons were evacuated.

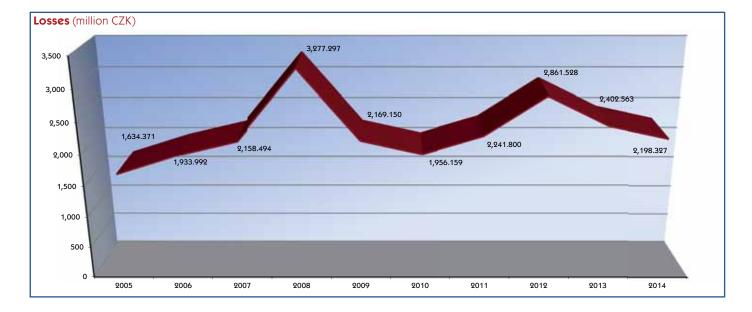
The review shows, that in 2013 average of 48 fires with and average damage of 6,600,000 CZK occurred in the Czech Republic. Early intervention has protected values for 31.6 million CZK per day.

Salvaged values were 5.2 times higher than losses.

The total also includes 7 fires, that took place abroad, with an intervention of Czech Republic fire units.

Fires - review

s - review					
Year	Number of fires	Loss (CZK)	Salvaged values (CZK)	Deaths	Injuries
2000	20,919	1,426,340,200	6,584,192,000	100	975
1996-2000	108,896	7,992,965,800	37,229,183,000	554	5,095
2001	17,285	2,054,670,000	6,230,121,000	99	881
2002	19,132	3,731,915,000	6,251,751,000	109	942
2003	28,937	1,836,614,900	7,646,975,000	141	1,112
2004	21,191	1,669,305,100	6,977,363,000	126	918
2005	20,183	1,634,371,000	7,110,116,000	139	914
2001-2005	106,728	10,926,876,000	34,216,326,000	614	4,767
2006	20,262	1,933,991,700	9,182,541,000	144	919
2007	22,394	2,158,494,200	8,974,428,000	130	1,023
2008	20,946	3,277,297,400	14,545,693,000	142	1,109
2009	20,177	2,169,150,200	9,074,906,000	117	980
2010	17,937	1,956,159,200	11,115,762,000	131	1,060
2006-2010	101,716	11,495,092,700	52,893,330,000	664	5,091
2011	21,125	2,241,800,100	8,078,932,000	129	1,152
2012	20,492	2,861,527,700	10,637,936,000	125	1,286
2013	17,105	2,402,562,900	13,342,294,000	111	1,189
2014	17,388	2,198,327,400	11,533,643,000	114	1,179



Deaths and injuries in fires

Colorany	2	010	2	011	2	012	2	013	2	014	Ind	ex %
Category	D	1	D	1	D	1	D	1	D	1	D	1
Children under 15 years	3	62	2	72	0	74	3	62	1	87	33	140
Persons 15–60 years	105	749	97	795	85	877	81	832	78	748	96	90
Persons over 60 years	23	54	30	105	39	103	27	127	35	141	130	111
Professional firefighters	0	118	0	127	0	148	0	124	0	123	0	99
Voluntary firefighters	0	77	0	53	1	77	0	44	0	80	0	182
Total	131	1,060	129	1,152	125	1,286	111	1,189	114	1,179	103	99

Fires by cause and activities igniting fire

Cause	Number of fires	Part in %	Index %	Direct loss in thousands CZK	Part in %	Deaths	Injuries
deliberate ignition	1,464	8.42	103	194,191.20	4.86	8	82
suicidal intention	23	0.13	92	6,802.90	0.17	11	11
children up to 15 years	148	0.85	119	19,950.90	0.50	0	23
smoking	540	3.11	107	51,343.60	1.29	16	91
setting fires, grass burning	182	1.05	116	3,189.40	0.08	1	20
incorect operation of the heater	88	0.51	79	9,196.50	0.23	3	25
combustables near to heater	41	0.24	108	9,224.50	0.23	1	11
use of flammable liguids or gases	42	0.24	105	3,131.00	0.08	1	36
use of open fire	223	1.28	109	30,128.20	0.75	9	80
handling of hot ashes	160	0.92	110	12,472.00	0.31	0	15
wlding, cutting, thawing	107	0.62	143	303,188.20	7.59	0	22
neglect of safety regulations	519	2.99	114	160,212.00	4.01	6	155
negligence, error, incorrect operation	514	2.96	97	36,579.50	0.92	7	68
negligence – total	2,416	13.89	108	618,664.90	15.49	44	523
inappropriate design of the chimney	60	0.35	86	87,531.00	2.19	0	6
walled beam in the chimney	33	0.19	114	6,930.00	0.17	0	1
joints in the chimney	15	0.09	50	2,280.00	0.06	0	4
sparks from the chimney, soot ignition	143	0.82	81	3,650.50	0.09	0	8
chimneys – total	251	1.44	82	100,391.50	2.51	0	19
technical failure of the heater	23	0.13	58	2,416.50	0.06	0	1
poor condition of the heater or flue	23	0.13	96	5,746.00	0.14	3	2
improper placement or instalation of heaters	49	0.28	89	8,969.00	0.22	0	3
other heater failure	9	0.05	60	4,323.70	0.11	0	0
heaters – total	104	0.60	78	21,455.20	0.54	3	6
technical failure	2,144	12.33	97	760,115.60	19.04	1	175
incorrect installation	18	0.10	180	5,947.00	0.15	0	0
improper maintenanace	9	0.05	150	475.00	0.01	0	0
hot materials, products	38	0.22	112	3,073.90	0.08	0	1
foreign object in the machine	44	0.25	77	24,364.10	0.61	0	4
discharge static electricity	4	0.02	40	377.90	0.01	0	0
sparks form the exhaust, brakes	20	0.12	111	675.00	0.02	0	2
friction, overheating	65	0.37	75	35,671.50	0.89	0	10
other changes of operating parameters	408	2.35	79	154,337.20	3.87	0	66
technical failures – total	2,750	15.82	93	985,037.20	24.67	1	258
spontaneous combustion of agricultural products	2,730	0.16	123	7,171.00	0.18	0	1
spontaneous combustion of coal	7	0.04	54	1,875.00	0.05	0	0
spontaneous combustion of oils and fats	10	0.04	167	222.00	0.03	0	3
spontaneous combustion of chemicals	5	0.03	83	1,100.00	0.03	0	0
spontaneous combustion of chemical products	10	0.05	83	13,534.30	0.34	0	1
other self-ignition (e.g. waste)	27	0.16	193	7,367.30	0.18	0	4
self-ignitions – total	86	0.10	118	31,269.60	0.78	0	9
gas explosion	9	0.05			0.19	2	
explosion of flammable liquids	2	0.01	129 67	7,513.00 725.00	0.02	0	19 1
dust explosion	0	0.00	0	0.00	0.02	0	0
explosive detonation	0	0.00	0	0.00	0.00	0	0
explosive detonation explosion of pressure vessels, boilers	1	0.00	100	1,360.00	0.03	0	0
explosions – total	12	0.07	86	9,598.00	0.03	2	20
handling of flammable substances	7	0.04	175	766.00	0.02	1	20
lightning – objects with conductor	9	0.05	129	1,500.00	0.02	0	7
lightning – objects with conductor	9 21	0.03	57	8,105.00	0.20	0	2
lightning – other	21	0.12	207	1,898.90	0.20	0	
natural disaster	29	0.17	207	1,898.90	0.00	0	1
traffic accident	131	0.01	100		0.00	31	136
	131	0.75	71	13,655.00 1,809.00	0.34	0	3
military exercises, fireworks special causes – total			97	26,978.90			
	201	1.16			0.68	31	149
other causes	15	0.09	65	627.00	0.02	1	5
no further investigation	9,119	52.44	105	0.00	0.00	0	0
unclear, under investigation	792	4.55	89	182,594.10	4.57	12	72
causes – total	17,388	100.00	102	2,198,327.40	100.00	114	1,179

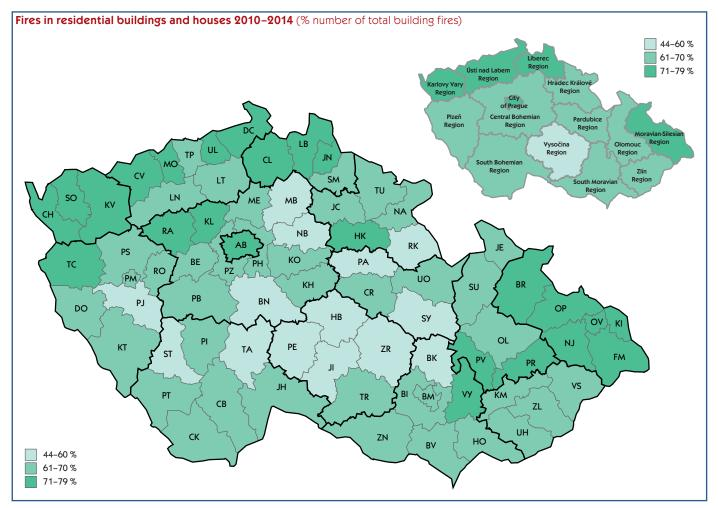
Fires without losses, fatalities or injuries (mainly fires in nature or waste fires) are in category "no further investigation".

Share of fires with loss CZK 1 million and higher

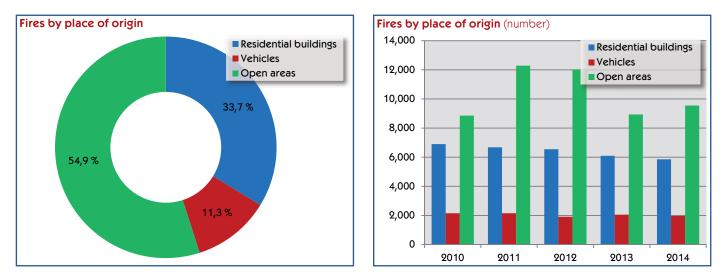
Year		Number		Loss in thousands CZK				
Total CR		Big fires Part in %		Total CR	Big fires	Part in %		
2010	17,937	340	1.9	1,956,159.20	1,349,211.80	67.0		
2011	21,125	358	1.7	2,241,800.10	1,596,073.10	71.2		
2012	20,492	399	1.9	2,861,527.70	2,217,238.90	77.5		
2013	17,105	338	2.0	2,402,562.90	1,849,974.,00	77.0		
2014	17,388	285	1.6	2,198,327.40	1,590,068.00	72.3		

Number of fires and losses by place of origin						
Building	Number	Index %	Loss in thous. CZK	Index %	Deaths	Injuries
Public building, buildings for transport and telecommunications	478	72	254,503.1	75	9	82
Apartments	1,588	98	105,639.1	72	15	384
Houses and dwellings	1,605	99	265,661.0	110	23	228
Buildings for production and services	324	100	744,938.8	217	0	40
Energetic production buildings	86	88	45,537.5	24	0	3
Buildings for parking	118	98	72,041.6	139	1	14
Buildings for storage (excl. agricultural)	52	104	89,179.6	19	3	8
Buildings for agricultural storage	33	80	17,879.0	22	0	4
Buildings for plant and animal production	56	122	56,373.2	355	0	5
Agricultural buildings	24	126	9,361.7	191	0	3
Objects apart of buildings (excl. agricultural)	149	78	24,184.1	82	1	11
Objects under construction / reconstruction	33	75	16,803.0	267	0	8
Provisional and special objects at buildings	529	103	41,695.7	100	3	60
Transport means and working machinery	1,970	96	320,977.8	97	33	202
Agricultural areas and environment	580	97	28,731.8	164	0	9
Forests	866	130	6,027.0	124	2	9
Open air storage areas	2,656	127	6,975.1	92	1	16
Demolition and dumps	5,283	99	63,147.0	187	4	46
Other	958	95	28,671.3	291	19	47

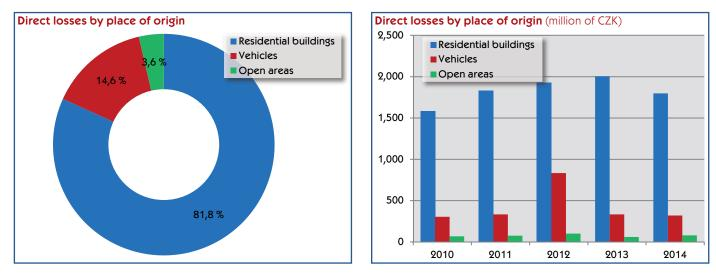




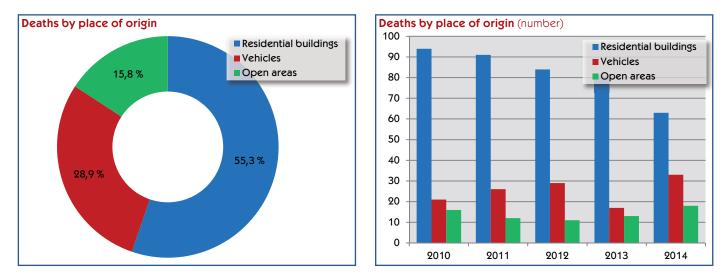
21



The number of fires in buildings, structures and vehicles is steady in the long term view. In 2014 buildings burned in 5,865 cases (a decrease of 3.9% compared to 2013) and vehicle fires amounted to 1,970 cases (a decrease of 4.4% compared to 2013). A significant fluctuations in the number of fires occurs in category of open areas such as forests, meadows, gardens and other open spaces. In 2014 there were a total of 9,553 of these fires (an increase of 6.8% compared to 2013).



The amount of direct damage caused by the fires greatly exceeds for buildings and structures than in vehicles or open areas. While the direct damage in the event of fires in open areas in 2014 amounted to 79 million CZK and in the case of vehicles to 321 million CZK, for buildings and structures direct damages amounted to 1.8 billion CZK.



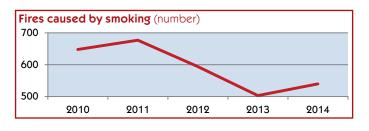
The number of fatalities rose in 2014 by 94.1% in the case of fire vehicles to 33 dead. The 38.5% increase in the number of dead occured in open areas fires. Conversely, the number of people killed in fires in buildings fell to its lowest level in five years, ie. 63 dead with a decrease of 22.2% compared to 2013.

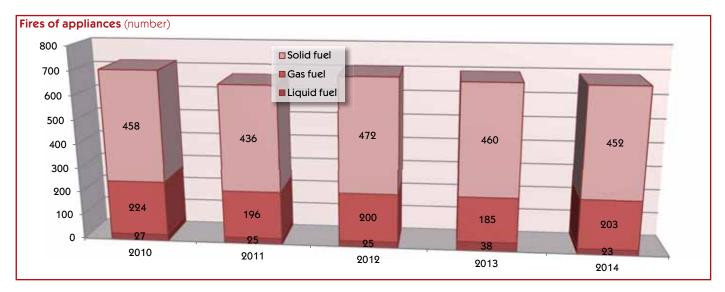
Forest fires

Year	Number	Loss (mil. CZK)	Area (hectares)	Salvaged values (mil. CZK)	Deaths	Injuries
2005	626	21,1	227	122,8	0	12
2006	693	8,2	405	100,0	0	16
2007	805	16,4	316	332,3	0	20
2008	470	3,1	86	112,3	3	10
2009	514	6,3	178	154,5	0	20
2010	732	4,7	205	126,0	1	12
2011	1 337	7,1	337	161,6	1	27
2012	1 549	46,2	634	654,9	2	30
2013	666	4,9	92	75,8	0	7
2014	865	6,6	536	82,2	2	10

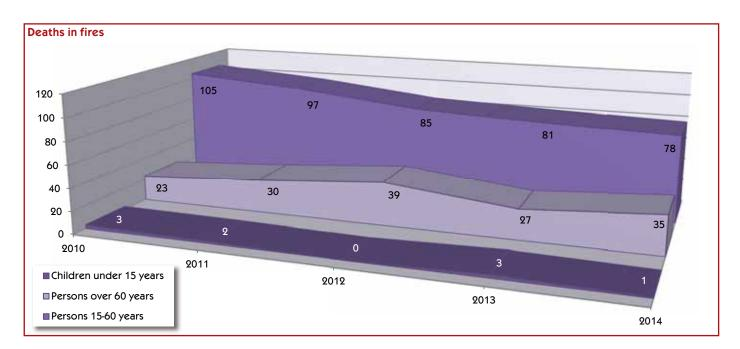
Fires caused by smoking

Year	Number	Loss (mil. CZK)	Deaths	Injuries
2010	648	66 733,4	17	62
2011	677	47 475,6	13	62
2012	594	44 787,3	16	57
2013	503	23 546,7	8	56
2014	540	51 343,6	16	63





The figure represents the number of fires that were caused by technical failure of appliances due to structural defects, lack of maintenance of the appliance or its improper use. Appliances are divided into categories according to the fuel. Appliance fires in 2014 caused the direct damage of 110 mil. CZK, 4 people died and 100 people were injured.



Major fire cases with loss of CZK 10 million and higher

Central Bohemian Region

- January 1 ice-hockey accessory shop and warehouse WARRIOR SPORT, Milovice-Mladá, Nymburk district. Cause: neglect of safety regulations - spontaneous thermal combustion of wooden boxes from the surface heat of the chimney Damage: 23,000,000 CZK.
- January 31 Bakery LA LORRAINE, Kladno-Kročehlavy. Cause: negligence in cutting steel structures. Damage: 289,000,000 CZK. Injured: 8 people. Rescued: 2 people.
- June 9 Bioethanol production in the former sugar refinery and a coal bin ETHANOL ENERGY, Vrdy, Kutná Hora district. Cause: technical fault - electrical contact resistance. Damage: 16,500,000 CZK.
- July 12 Aircraft hangar FAIR, Bystřice-Nesvačily, Benešov district. Cause: negligence. Damage: 10,000,000 CZK. Injured: 2 people.
- August 8
 Veneer production hall DÝHY BOHEMIA, Kralupy nad Vltavou, Mělník district.

 Cause: negligence in insulation sticking with propane burner.

 Damage: 30,000,000 CZK.

 Evacuated: 15 people.

South Bohemian Region

February 28 • Fodder production line VAFO PRAHA, Chelčice, Strakonice district.
 Cause: granulated food ignition from a gas burner in the oven.
 Damage: 15,000,000 CZK.

Plzeň Region

- May 27 Production hall and a machine for the production of envelopes MEILLER GPH, Nýřany, Plzeň-north district. Cause: technical fault in the wiring space of enveloping machine Damage: 109,120,000 CZK.
- June 12 Tapping and cooling technology depot VARIA-PLUS, Plzeň-Litice. Cause: technical fault of fluorescent light. Damage: 35,000,000 CZK. Injured: 1 firefighter.

Ústí nad Labem Region

- March 23 Driving station of belt conveyors SEVEROČESKÉ DOLY, Bílina-Břežánky, Teplice district. Cause: ignition of a seized belt conveyor roller. Damage: 25,000,000 CZK.
- June 4 Paintshop of car seats manufacturing CHABAŘOVICKÉ STROJÍRNY, Chabařovice, Ústí nad Labem district. Cause: unclear. Damage: 10,000,000 CZK.

Hradec Králové Region

September 8 • Construction of pension, Špindlerův Mlýn-Bedřichov, Trutnov district.

Cause: unclear. Damage: 10,000,000 CZK. Injured: 1 firefighter.

Pardubice Region

April 20 • Electroplating operation fire KOZÁK SVITAVY, Lanškroun, Ústí nad Orlicí district.
 Cause: technical fault of the electrical filtration connector cable.
 Damage: 80,000,000 CZK.
 Injured: 4 firefighters. Rescued: 2 people.

September 12 • Textile factory KÜMPERS TEXTIL, Techonín, Ústí nad

Orlicí district. Cause: technical fault of the air loom. Damage: 61,900,000 CZK. Injured: 4 people. Evacuated: 30 people.

September 12 • Metalworking hall DRAHOŠ, Skuteč, Chrudim district. Cause: technical fault of electric installations. Damage: 50,000,000 CZK. Injured: 3 firefighters.

Vysočina Region

June 27 • Wood chips sorting KRONOSPAN OSB, Jihlava. Cause: twinkle of a foreign body in the machine. Damage: 12,000,000 CZK.

South Moravian Region

- July 28 Laboratories MND, Lužice, Hodonín district. Cause: technical fault of cooler compressor Damage: 20,300,000 CZK
- August 11 Metal refining hall technology BODYCOTE HT, Brno-Slatina. Cause: unforeseen changes in operating parameters. Damage: 16,300,000 CZK Injured: 3 people. Evacuated: 4 people

Olomouc Region

February 27 • Car dealership SAMOHÝL, Olomouc. Cause: negligence and subsequent ignition of combustibles from radiant heat. Damage: 14,000,000 CZK.

May 12 • Hotel under renovation, Jeseník-Dětřichov. Cause: unclear. Damage: 17,000,000 CZK. Injured: 1 firefighter.

Zlín Region

March 3 • Mountain cottage LIBUŠÍN, Prostřední Bečva-Pustevny, Vsetín district. Cause: defective chimney.

Damage: 80,500,000 CZK.

March 10 • Pressing operation GUMÁRNY, Zubří, Vsetín district. Cause: ignition of rubber from the surface heat. Cause: 18,000,000 CZK

November 18 • Multipurpose hall, Valašské Meziříčí-Krásno nad Bečvou, Vsetín district. Cause: under investigation.

Damage: 15,000,000 CZK Injured: 2 people

Moravian-Silesian Region

September 22 • Hospital operating room, Frýdek-Místek. Cause: Technical fault of drink vending machine. Damage: 29,110,000 CZK. Evacuated: 6 people.

December 21 • Recreational hunting cottage, Dolní Lomná, Frýdek-Místek district. Cause: under investigation. Damage: 22,000,000 CZK.

Prevention

Survey of fire prevention of FRS CR

			2010	2011	2012	2013	2014
		Submitted	72	74	102	87	61
Fire risk evaluation		Approved	46	51	56	58	45
		All approved	560	586	605	644	643
		Complex inspection	1,144	1,084	1,170	1,172	1,113
	Companies and enterpreneurs	Thematic inspection	7,975	7,321	8,182	8,117	8,248
		Checking supervision	3,397	2,971	3,415	3,520	2,202
Inspections	mastions		0	0	0	0	1
inspections	Persons	Thematic inspection	8	14	4	10	10
			0	4	0	1	0
	Municipalities	Inspections	320	465	405	385	439
	Inspection driven by other authority	Inspections	38	71	757	83	45
	on exclusion from the use	Number	22	16	12	17	17
	on disqualification	Number	15	55	91	89	49
	on suspension	Number	0	0	0	1	0
	on proper categorization	Number	0	1	0	1	0
	on extent of documentation	Number	0	0	0	1	0
Administrative	on fire risk evaluation	Number	74	64	91	80	62
decisions	on fine to companies and enterpreneurs	Number	238	362	531	633	681
		CZK	4,477,000	4,441,500	7,503,500	7,984,000	8,233,000
		Number	49	76	90	58	65
	on offences (incl. ordering proceedings)	CZK	146,000	259,700	239,900	174,500	124,500
	autoremedy decision	Number	0	2	2	0	2
	other decision	Number	59	45	50	20	27
Coupon fines	Finesimpered	Number	984	1,304	1,376	1,043	1,102
coupon tines	Fines imposed	СZК	503,400	658,900	665,800	522,320	594,000
	Issued opinions	Number	74,861	78,946	80,140	78,280	79,167
	Territorial and construction proceedings	Invitations	26,484	27,448	26,766	23,189	21,321
Building prevention	remitional and construction proceedings	Attended	2,231	3,285	2,234	2,791	1,670
building prevention	Final approval	Invitations	31,511	32,764	34,338	33,189	35,183
		Attended	27,262	27,555	30,062	28,527	31,024
	Other cooperation	Number	670	731	801	649	669
	Requests participated	Number	6,979	6,667	7,636	8,618	9,203
Other activity	Requests participated	Rumoer	0, , , , ,	-//			
Other activity Cause investigation	Fire reports	Number	9,919	9,510	8,861	8,517	8,330

Note: Difference between the sum of approved fire risk evaluation and the item "All approved" is caused by sequential revision of fire risk evaluations approved before the year 2001, and terminations of fire risk evaluations due to changes of company activity.

Fires closed by court (Source: Police Presidium)

Year		Fires investig	ated as crime	Closed by court		
	Number of fires Total	Number	% of total	Number	% of total	
2010	17 937	933	5,2	154	0,9	
2011	21 125	1 116	5,3	174	0,8	
2012	20 492	993	4,8	116	0,6	
2013	17 105	867	5,1	101	0,6	

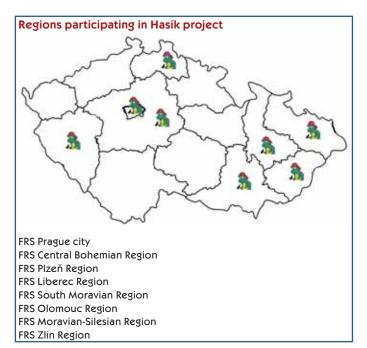
Note: Values for 2014 were not available by the time of publication

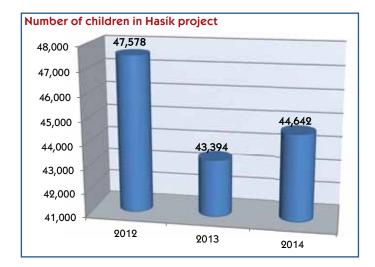




Preventive and educational activities

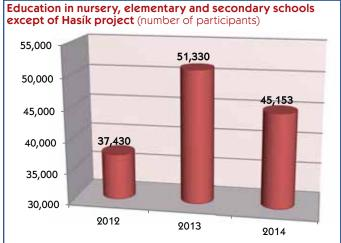
	2	012	2	013	2	014
	Number of activities	Number of participants	Number of activities	Number of participants	Number of activities	Number of participants
for nursery schools (except of Hasík project and motion quizzes)	136	5,181	173	10,973	221	10,709
for elementary and secondary schools (except of Hasaík project and motion quizzes)	355	32,249	363	40,357	404	34,444
for universities	-	-	33	848	70	2,021
for active population (except of teacher training)	-	-	266	59,303	182	46,265
for seniors	58	2,525	101	3,173	104	3,643
for impaired and disabled people	37	1,294	31	858	26	677
teacher training	45	830	99	3,558	76	1,304
motion quizzes	53	10,009	66	10,906	61	18,958
excursion at stations	3,348	88,362	4,121	110,154	3,986	102,972
Hasík project	2,282	47,578	1,980	43,394	2,084	44,642



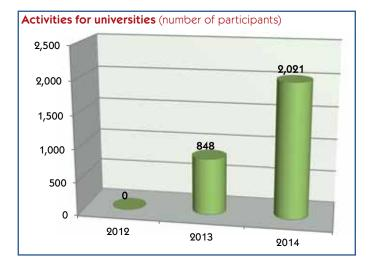


In 2014, Hasík project trained 44,642 children. The project in 2014 focused not only on elementary school pupils, but recently has been modified for secondary school students.

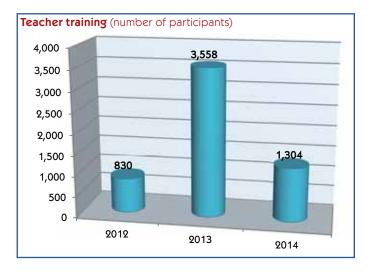




In 2014, members of the Fire and Rescue Service realized 665 activities, which were attended by 45,153 students. Compared to 2013, the number decreased of 12%.

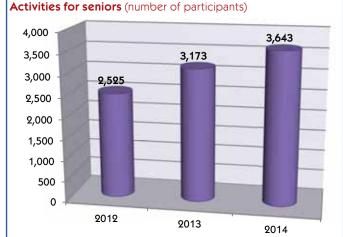


In 2014, members of the Fire and Rescue Service carried out 70 lecture events, which were attended by 2,021 university students. Lectures are focused on training in the area of civil protection in accordance with Government Resolution No. 734/2011 and the State Security Council Resolution No. 14/2004.

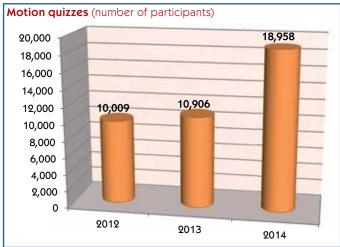


In 2014, members of the Fire and Rescue Service has trained 1,304 teachers from elementary and secondary schools. Compared to 2013, it is a decline that was caused primarily by mass trainings in 2013, which the Ministry of Education, Youth and Sports responded to the need to train the maximum number of teachers on revised Framework educational program for basic education.

Survey on selected data of FRS CR



One of the main tasks of preventive educational activities was in 2014 and the preparation of seniors, which took place mostly in cooperation with senior clubs and within the Senior Academy. Members of the Fire and Rescue Service trained 3,643 seniors in 104 events, which in comparison with 2013, is increase in the number of participants by 14.81%.



In 2014 there was an increase in the number of participants of motion quiz shows, when compared to 2013, attendance of 18,958 people, is an increase of 73.8%. This high figure is considerably influenced by organizing interactive knowledge contest "Become a rescuer," which was attended by 11,724 participants.

			2012	2013	2014
Tactical and screening exercise	actical and screening exercises of FRS and IRS bodies			1,397	1,269
Inspections on IRS		Number	530	375	375
	Opinion on the documentation on the prevention of	Enterpreneurs A ¹⁾	32	28	31
	major accidents	Enterpreneurs B ¹⁾	43	65	52
Major accidents prevention	Incompliant on the provention of major posidents	Enterpreneurs A ¹⁾	45	33	32
	Inspections on the prevention of major accidents	Enterpreneurs B ¹⁾	113	123	117

¹⁾ Enterpreneurs of premises / objects in groups A or B, based on Act No. 59 of 2006 Coll., on prevention of major accidents – Council Directive 96/82/EC of 9 December 1996 on the control of major-accident hazards involving dangerous substances (SEVESO II)

Humanitarian assistance

Humanitarian assistance is governed by Act No. 151/2010 Coll. on international development cooperation and humanitarian assistance abroad. Humanitarian assistance abroad is a summary of activities financed from the state budget, aiming to prevent loss of life and injury, alleviate suffering, restore basic living conditions after the occurrence of incidents, mitigate long lasting consequences of emergencies, and prevent their occurrence and negative effects.

Humanitarian aid includes both ad hoc response to natural or man-made disasters, and aid in long-term (complex) humanitarian crises and disaster prevention. State humanitarian aid to foreign countries is financed from funds allocated in the budget of the Ministry of Foreign Affairs. From this budget can be financed in particular the following forms of humanitarian assistance abroad:

- providing the necessary material assistance in the form of a gift to the affected area after the incident,
- cash donations abroad,
- financial contributions for public institutions and non-profit organizations abroad,
- contributions to international organizations and integration groups,
- subsidies to non-governmental non-profit organizations in the Czech Republic to provide humanitarian assistance to foreign countries outside the European Union and European Economic Area,
- participation in international rescue operations and sending rescue experts with the necessary equipment in accordance with Act No. 239/2000 Coll. on Integrated Rescue system, as amended.

According to Article 9 of Act No. 151/2010 Coll., on international development cooperation and humanitarian assistance abroad, the Ministry of Interior provides humanitarian assistance to EU member states and other states of the European Economic Area and decides on its scope and form. In 2014, the sum of 73 million CZK was allocated for humanitarian assistance to foreign countries, but the total amount of humanitarian assistance reached 83.52 million CZK in the end. The planned amount was increased by CZK 7.3 million for the Philippines, which were affected by the typhoon Haiyan at the end of 2013 and 3.22 million CZK were released on medical assistance to Bosnia and Herzegovina after the floods in May 2014.

Additional funding in the amount of CZK 3,587,715 were allocated under the Government Resolution of October 1, 2014 No. 806 from the Ministry of Finance budget on material humanitarian assistance to West African countries affected by Ebola epidemics.

During 2014, 35 humanitarian projects in 26 countries were supported. The largest share of the budget for humanitarian aid was allocated to help conflict-affected population in Syria and refugees from Syria to Jordan, Lebanon and Iraq and for assistance to West African countries affected by Ebola epidemics. The financial humanitarian assistance was provided to following countries: Burma, Chad, Ethiopia, South Sudan, Central African Republic, Ukraine, Lebanon, India, Bosnia and Herzegovina, Serbia, Saint Vincent and the Grenadines, the Philippines, Iraq, Palestine, Western Africa, Jordan and Pakistan.

International rescue operations and providing material humanitarian assistance abroad

Bulgaria

At the request of the Ministry of Interior, Department of Asylum and Migration Policy, which together with the NGO Stonožka (Centipede) organized collection of second-hand clothes, transported in February 2014 Fire and Rescue Service this material to the destination. In Bulgaria, the material was handed over to a representative of the Ministry of Interior.

Slovenia

Slovenia was in late January and early February 2014 affected by heavy snowfall, freezing rain, local flooding and local landslides. In connection with these emergencies was extensive power outage (affected about 10% of the population).

Czech Republic decided to provide rescue and humanitarian assistance to Slovenia and several hours after receiving a request for assistance the first team with a power generator has been sent to Slovenia Humanitarian assistance was provided in the period from February 2 to February 22. During this period, there were two alternations of the Fire and Rescue Service personnel. Overall, 16 members of the FRS of Moravian-Silesian Region and Rescue Unit with two power generators EC 250 kVA was sent to this event and the power generator EC 500 kVA from Phoenix Zeppelin was borrowed to Slovenia free of charge.

Serbia, Bosnia and Herzegovina

During the months of May and June 2014, the Czech Republic provided a total of five rescue and material humanitarian assistances to Serbia and Bosnia and Herzegovina. Both countries have been affected by floods.

In agreement with the Ministry of Foreign Affairs provided Fire Rescue Service of the Czech Republic humanitarian assistance to Serbia in the form of rescue teams with pumps and necessary equipment.

The first rescue unit left on Friday, May 16, for Belgrade, Serbia and worked there until May 29. The unit was composed of members of the Emergency Unit and the liaison officer from FRS of Olomouc Region. In Serbia the team drew a flooded area using pumps Sigma MČS 400. Another pumping unit was sent to Serbia on May 21. It was composed of members of the Emergency Unit and the liaison officer from FRS of South Moravian Region and was equipped with pump Sigma MČS 1500. This unit worked in Serbia until May 30.

Bosnia and Herzegovina asked for humanitarian assistance during the night of May 15, both through the Emergency Response Coordination Center and NATO. In agreement with the Ministry of Foreign Affairs provided Fire Rescue Service of the Czech Republic humanitarian assistance in the form of a rescue team with pumps.

Fifteen members of the team from FRS of Moravian-Silesian Region went on Wednesday, May 21, to help the flood affected Bosnia and Herzegovina, and worked in the affected area until June 1. The primary task of the team was to drain water lagoon. The team was equipped with two high capacity pumping stations - Somati pump, which is designed for long-distance transport of water and pump Sigma MČS 400, which is used for high capacity water pumping.

Furthermore, Bosnia and Herzegovina was also provided with material humanitarian assistance, namely 1,120 pieces of first aid and emergency survival kit provided by State Material Reserves Administration. Assistance was transported by team consisting of vehicles and members of the Emergency Unit and the material was handed over on May 20.

Other material assistance, which was provided to Serbia and Bosnia and Herzegovina, was the material that Fire and Rescue Service has carried for the Czech Red Cross and the expatriate association Lastavica (Swallow). Humanitarian assistance contained clothing, food, drinking water, medical supplies, cleaning and disinfection material. Assistance to the affected areas had been sent twice. On May 24 to 27, three vehicles went from National Humanitarian Base to to the cities of Sarajevo and Pale (Bosnia and Herzegovina) and Belgrade, where transported a total of 32 tons of material. For the second time on June 20 to 24, went from National Humanitarian Base transporting a total of 16 tons of material to Belgrade and Bosnia and Herzegovina, specifically to Banja Luka and Sarajevo.

In addition to rescue teams and supplies, also Czech expert in solving large-scale emergencies was sent to Serbia. The Director of FRS of Liberec Region, Col. Roman Hlinovský, was nominated and subsequently included in the coordination and evaluation team from the European Commission. The main task of the team of experts was to obtain detailed information about the situation in the country, conducting a survey of the affected areas, communication with local authorities, ministries and government on the needs of the country. Based on this information, the EU sent teams from different countries, material assistance and coordinated on-site activities to be most effective.

West African countries affected by Ebola epidemic

Government decided by its Resolution of October 1, 2014 No. 806 about material humanitarian assistance to countries of West Africa affected by Ebola epidemics.

During the month of October all agreed material aid commodities were purchased and transported to the National Humanitarian Base of Fire Rescue Service of the Czech Republic in Zbiroh, where the material was packed and prepared for dispatch. On October 30, organization Save the Children International accepted the aid through the World Health Organization. Prepared material was delivered to the port of Den Helder, where he was transported by Dutch ship to West African countries.

Detailed information about humanitarian assistance not only in the year 2014 can be found on www.usar.cz.

Year	2010	2011	2012	2013	2014
Number of cases	20	18	33	27	35
Number of countries	20	21	21	30	26
Sum in million CZK	89,4	73,0	73,0	73,0	83,5



Economic indicators



Fire and Rescue Service of the Czech Republic performs tasks in the scope and under conditions of Act on Fire and Rescue Service of the Czech Republic, Fire Protection Act, Act on Integrated Rescue System and Act on Crisis Management. Through 241 stations FRS CR also fulfils duties of fire units in the area of fire protection, Integrated Rescue System and civil protection. The efficiency is revealed by the relationship between state budget expenditures to FRS, fire units type II and



fire units type III, and losses and salvaged values in fires presented table below.

• Compared with other countries in the Czech Republic losses are among the lowest in relation to GDP. To this effect attributes the fact that in more than 60% cases the dislocation of closest units is less than 5 km from the accident

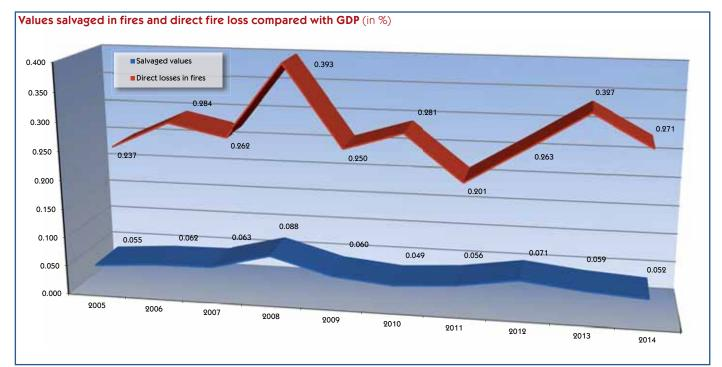
• Salvaged values during interventions in other types of emergencies are not included in the table, as there is no reliable methodology to assess the effects of these other interventions.

Economic indicators

		2010	2011	2012	2013	2014
GDP in current prices ¹⁾	bil. Kč	3 953,7	4 022,4	4 047,7	4 086,3	4 262,2
Actual expenditure of FRS CR ²⁾	bil. Kč	8,612	7,195	6,851	7,860	7,648
Subsides from state budget on VFU	bil. Kč	0,077	0,060	0,054	0,346	0,080
Expenditures on FRS compared to GDP	%	0,21	0,18	0,17	0,19	0,18
Losses in fires	bil. Kč	1,956	2,242	2,862	2,402	2,198
Losses compared to GDP	%	0,05	0,06	0,07	0,06	0,05
Salvaged values	bil. Kč	11,116	8,079	10,638	13,343	11,534
Salvaged values compared to GDP	%	0,28	0,20	0,26	0,33	0,27

¹⁾ GDP for 2014 is assessed from data of the Czech Statistical Office.

²⁾ Actual expenditure includes all budgetary sources and extra-budgetary sources.



Types of incidents with fire units' interventions

Fire – intervention to any undesirable combustion, which causes death or injury of persons or animals, or damage of property. As fire is considered also undesirable combustion in which people, animals, property or environment are in imminent danger.

Traffic accident – intervention in collision of transport means, which requires emergency rescue work or disposal of traffic accidents. If other activities dominate in intervention, e.g. leakage of hazardous substances into the environment, that intervention is classified according to the prevailing character. The intervention of the accident resulting in fire is considered as a fire. As traffic accident is considered also intervention where fire units brought vehicles back from off-road (towing wrecks, vehicle stoned off road, etc.) and removing only minor traffic accidents (road cleaning or removal of leakage - vehicles operational fillings, etc.).

HazMat leakage – intervention in emergencies associated with undesirable leakage of hazardous chemicals, including oil products (during production, transport or handling), and other substances. Intervention is aimed to limit or reduce the risk of uncontrolled release of flammable, explosive, corrosive, toxic, harmful, radioactive and other hazardous substances, oil products or other substances into the environment (natural gas, acids and their salts, alkalis, ammonia, etc.), including serious accidents, according to Article 2 of the Act on prevention of serious accidents.

(Note: Hazardous substance - see Act No. 356/2003 Coll., on chemical substances, as amended.)

Leakage of oil products – intervention in emergencies associated with leakage of oil products only (gasoline, diesel or oil). Releases of these substances from operating motor vehicles due to traffic accidents are classified as "traffic accident".

Technical accident – intervention to eliminate hazards or hazardous conditions or large-scale significant effects on the health of persons, animals or property (other than natural disaster), such as building collapse.

Technical assistance – intervention to eliminate hazards or hazardous conditions among small-scale technological assistance and traffic accident, for example:

- rescuing people from the lift,
- emergency opening of the apartment,
- removing obstacles from roads and other areas,
- opening locked areas,
- disposal of fallen trees, electrical wires, etc.,
- ventilation,

- rescuing people and animals,
- pumping, water closing and water supply,
- assistance in explosives finding,
- provisional or other repairs,
- extrication of objects, persons (including work on water),
- measurements of concentrations or radiation.

Technological assistance – intervention to eliminate hazards or hazardous conditions in the technological operations of companies.

Other assistance – intervention, which can't be defined as a technical accident, technical or technological assistance; such as transport of patient or physician, monitoring water streams, road accessibility control (except natural disasters) etc. and other on-demand services (both directly and indirectly provided assistance).

Radiation incident – intervention in incidents related to the improper release of radioactive substances or ionizing radiation (for definition see Article 2 of Act No. 18/1997 Coll. and Article 5 of Decree No. 318/2002 Coll.).

Other emergency – intervention in other emergencies such as epidemics or infection, ensuring suspicious shipments and also interventions for events that can't be classified under above mentioned types.

False alarm – intervention after reporting a fire or other emergency, which wasn't confirmed.

Natural disaster, weather influence – intervention to an emergency caused by harmfully acting forces and phenomena caused generally or locally by natural influences that threaten the lives, health, property or the environment - floods, flooding, rain, snow, ice, windstorms, landslides, earthquakes, etc. in which fire units carried out the rescue and relief work.

Statistical Yearbook 2014

Ministry of Interior, Fire & Rescue Service of the Czech Republic Publisher: Vladimír Vonásek, Pavel Lukeš and composite Authors: MoD data: Pavel Šimeček Tomáš Peňáz authors Maps: ASPEKT studio Graphs: Photography: Copyreaders: Archive of the edition of the 112 Magazine Luděk Prudil, Milena Bohuslavská Editor: Jaroslav Vykoukal Translation: Jan Urbánek ASPEKT studio, Hálkova 175, 261 01 Příbram I, Czech Republic Design: Print: Tiskárna Ministerstva vnitra, p.o., Bartůňkova 1159/4, 149 01 Praha 4 ISBN: